

# The evolution of myrmicine ants: phylogeny and biogeography of a hyperdiverse ant clade (Hymenoptera: Formicidae)

PHILIP S. WARD<sup>1</sup>, SEÁN G. BRADY<sup>2</sup>, BRIAN L. FISHER<sup>3</sup> and TED R. SCHULTZ<sup>2</sup>

<sup>1</sup>Department of Entomology and Nematology, University of California, Davis, CA, U.S.A., <sup>2</sup>Department of Entomology, National Museum of Natural History, Smithsonian Institution, Washington, DC, U.S.A. and <sup>3</sup>Department of Entomology, California Academy of Sciences, San Francisco, CA, U.S.A.

**Abstract.** This study investigates the evolutionary history of a hyperdiverse clade, the ant subfamily Myrmicinae (Hymenoptera: Formicidae), based on analyses of a data matrix comprising 251 species and 11 nuclear gene fragments. Under both maximum likelihood and Bayesian methods of inference, we recover a robust phylogeny that reveals six major clades of Myrmicinae, here treated as newly defined tribes and occurring as a pectinate series: Myrmicini, Pogonomyrmecini trib.n., Stenammini, Solenopsidini, Attini and Crematogastrini. Because we condense the former 25 myrmicine tribes into a new six-tribe scheme, membership in some tribes is now notably different, especially regarding Attini. We demonstrate that the monotypic genus Ankylomyrma is neither in the Myrmicinae nor even a member of the more inclusive formicoid clade - rather it is a poneroid ant, sister to the genus Tatuidris (Agroecomyrmecinae). Several species-rich myrmicine genera are shown to be nonmonophyletic, including Pogonomyrmex, Aphaenogaster, Messor, Monomorium, Pheidole, Temnothorax and Tetramor*ium.* We propose a number of generic synonymies to partially alleviate these problems (senior synonym listed first): *Pheidole = Anisopheidole* syn.n. = *Machomyrma* syn.n.; Temnothorax = Chalepoxenus syn.n. = Myrmoxenus syn.n. = Protomognathus syn.n.;*Tetramorium* = *Rhoptromyrmex* syn.n. = *Anergates* syn.n. = *Teleutomyrmex* syn.n. The genus Veromessor stat.r. is resurrected for the New World species previously placed in *Messor*; Syllophopsis stat.r. is resurrected from synonymy under *Monomorium* to contain the species in the *hildebrandti* group; *Trichomyrmex* stat.r. is resurrected from synonymy under *Monomorium* to contain the species in the scabriceps- and destructor-groups; and the monotypic genus Epelysidris stat.r. is reinstated for Monomorium brocha. Bayesian divergence dating indicates that the crown group Myrmicinae originated about 98.6 Ma (95% highest probability density 87.9-109.6 Ma) but the six major clades are considerably younger, with age estimates ranging from 52.3 to 71.1 Ma. Although these and other suprageneric taxa arose mostly in the middle Eocene or earlier, a number of prominent, species-rich genera, such as Pheidole, Cephalotes, Strumigenys, Crematogaster and Tetramorium, have estimated crown group origins in the late Eocene or Oligocene. Most myrmicine species diversity resides in the two sister clades, Attini and Crematogastrini, which are estimated to have originated and diversified extensively in the Neotropics and Paleotropics, respectively. The newly circumscribed Myrmicini is Holarctic in distribution, and ancestral range estimation suggests a Nearctic origin. The Pogonomyrmecini and Solenopsidini are reconstructed as being Neotropical in origin,

Correspondence: Philip S. Ward, Department of Entomology and Nematology, University of California, Davis, CA 95616, U.S.A. E-mail: psward@ucdavis.edu

[Version of Record, published online 23 July 2014] © 2014 The Royal Entomological Society but they have subsequently colonized the Nearctic region (Pogonomyrmecini) and many parts of the Old World as well as the Nearctic region (Solenopsidini), respectively. The Stenammini have flourished primarily in the northern hemisphere, and are most likely of Nearctic origin, but selected lineages have dispersed to the northern Neotropics and the Paleotropics. Thus the evolutionary history of the Myrmicinae has played out on a global stage over the last 100 Ma, with no single region being the principal generator of species diversity.

This published work has been registered in ZooBank, http://zoobank.org/urn:lsid: zoobank.org:pub: BB6829C4-DA79-45FE-979E-9749E237590E.

# Introduction

Ants are one of evolution's great success stories, the most species-rich and ecologically dominant of all eusocial insects (Hölldobler & Wilson, 1990; Lach et al., 2009), yet this success is far from evenly distributed among the major lineages of the group. There are 16 extant subfamilies of ants (Bolton, 2014; Brady et al., 2014), but four of these - Dolichoderinae, Formicinae, Myrmicinae and Ponerinae - account for almost 90% of all known species (Bolton, 2014). Among these 'big four' the most biologically diverse and prolific is the subfamily Myrmicinae. With approximately 6475 described species - about half of all named ants - and many others awaiting discovery and description, the myrmicines are a hyperdiverse clade inhabiting most of the terrestrial surface of the Earth and encompassing a wide range of lifestyles including generalist and specialist predators, scavengers, omnivores, granivores and herbivores (Kugler, 1979; Brown, 2000).

Myrmicine ants have been subjects of intense investigation into colony organization, communication, demography and ecology (Davidson, 1977; Brian, 1983; Tschinkel, 2006). They contain a diverse array of socially parasitic species (Beibl *et al.*, 2005; Buschinger, 2009) and they furnish numerous examples of symbioses with other organisms (Davidson & McKey, 1993; Fiedler, 2006; Russell *et al.*, 2009), including the iconic mutualism between fungus-growing ants and their cultivars (Mueller *et al.*, 2001; Hölldobler & Wilson, 2011). Genomic studies have begun to probe the genetic architecture of prominent myrmicines in the genera *Solenopsis* (Wurm *et al.*, 2011), *Pogonomyrmex* (Smith *et al.*, 2011), *Acromyrmex* (Nygaard *et al.*, 2012) and *Atta* (Suen *et al.*, 2011).

Despite the attention that they have garnered, myrmicines present a number of taxonomic challenges. There are many difficult species complexes (Seifert, 2003; Schlick-Steiner *et al.*, 2006; Blaimer, 2012a), as well as multiple genera and tribes whose monophyly is doubtful (Brady *et al.*, 2006; Ward, 2011). The members of this subfamily have received only modest coverage in molecular phylogenetic studies of ants as a whole, and results have been inconsistent between studies (Brady *et al.*, 2006; Moreau *et al.*, 2006). Here we aim to address this problem by employing 11 nuclear genes and comprehensive taxon sampling across the entire subfamily. We combine phylogenetic inference with divergence dating and biogeographic analysis to

generate a robust picture of the evolutionary history of these remarkable ants. These results also provide the basis for a revised higher classification of the subfamily.

# Material and methods

#### Taxon selection

We assembled a set of 234 species representing all 25 tribes of Myrmicinae and 128 of the 145 extant genera (taxonomy follows Bolton, 2014) (Table S1). One species could not be identified to genus. For genera with widespread distributions we attempted to sequence a species from each of the major biogeographic regions in which the genus occurs, to facilitate ancestral range estimation. We also sampled more intensively within several genera whose monophyly appeared to be questionable, including *Aphaenogaster*, *Monomorium*, *Pheidole*, *Solenopsis*, *Strumigenys* and *Tetramorium*. We included 17 outgroup taxa; these were drawn mostly from the other subfamilies of ants, but we also chose an aculeate hymenopteran wasp, *Apterogyna* (Bradynobaenidae), as the most distant outgroup to root the tree.

# Sequencing and sequence annotation

We sequenced fragments of 11 nuclear genes, including two ribosomal genes, *18S* rDNA and *28S* rDNA, and nine protein-coding genes: abdominal-A (*Abd-A*), elongation factor 1-alpha F1 copy (*EF1aF1*), elongation factor 1-alpha F2 copy (*EF1aF2*), long wavelength rhodopsin (*LW Rh*), arginine kinase (*ArgK*), topoisomerase 1 (*Top1*), ultrabithorax (*Ubx*), wingless (*Wg*) and rudimentary (*CAD*). Protocols for extraction, amplification and sequencing follow Ward & Downie (2005), Brady *et al.* (2006), Ward *et al.* (2010), and Ward & Sumnicht (2012).

Sequences were collated in Sequencher v4.10.1 (Gene Codes Corporation, Ann Arbor, MI, U.S.A.), aligned with Clustal X v1.81 (Thompson *et al.*, 1997), and manually edited and concatenated with MacClade v4.08 (Maddison & Maddison, 2005). Alignment was straightforward for exons of protein-coding genes and for most *18S* rDNA sequence. We excluded ambiguously aligned regions of *18S* and *28S*, introns of the protein-coding genes, and autapomorphic indels in exons

**Table 1.** Sequence characteristics of the 251-taxon data matrix (233 ingroup taxa).

Gene	e No. of sites		PS	VS, ingroup	PS, ingroup		
Abd-A	600	262	221	246	206		
EF1aF2	517	206	193	204	190		
LW Rh	458	279	250	269	239		
ArgK	673	332	297	309	285		
Top1	880	477	424	464	419		
Ubx	627	301	254	286	232		
Wg	409	251	218	224	197		
EF1aF1	359	141	129	138	128		
18S	1850	224	106	184	85		
28S	1653	480	271	425	223		
CAD	961	605	532	592	519		
All genes	8987	3558	2895	3341	2723		

VS = variable sites; PS = parsimony-informative sites.

of *Abd-A*, *ArgK*, *CAD* and *Wg*. The resulting matrix that was used for all subsequent analyses contains 8987 bp (3558 variable sites, 2895 parsimony-informative sites). This matrix (251 taxa by 11 genes) contains no missing gene fragments. Of the 2761 fragments, 499 were previously published (Ward & Downie, 2005; Brady *et al.*, 2006; Ward, 2007a; Branstetter, 2009; Lucky & Sarnat, 2010; Ward *et al.*, 2010; Brady *et al.*, 2014); the remaining 2262 sequences were generated for this study (GenBank accession numbers KJ859686-KJ861947). Sequence characteristics of each gene are summarized in Table 1. The aligned data matrix has been deposited in TreeBase (study accession 15764).

# Phylogenetic analyses

# **Data partitions**

We employed an iterative strategy to arrive at the partitioning scheme for analysing the 11-gene, concatenated dataset. In a first round of analyses we partitioned the data into 25 partitions based on the variability of codon-position sites within each gene. Four genes (Abd-A, EF1aF1, EF1aF2, Ubx) were each divided into two partitions consisting of (i) codon positions 1 and 2 and (ii) codon position 3, resulting in eight partitions; five genes (LW Rh, ArgK, Top1, Wg, CAD) were assigned site-specific models in which each codon position formed a separate partition, resulting in 15 partitions; and two nonprotein-coding genes (18S, 28S) were each assigned a single partition, resulting in two partitions. The choice of nucleotide substitution model for each partition (Table S2) was determined using the Akaike Information Criterion (AIC) (Posada & Buckley, 2004) as implemented in JModelTest v2.0.2 (Posada, 2008). The tree resulting from a Bayesian analysis (MrBayes v3.2.1; Ronquist et al., 2012) of these data employing these partitions and models was then submitted to PartitionFinder v1.0.1 (Lanfear et al., 2012) along with 29 predefined blocks, encompassing the first, second and third codon positions for each of the nine protein-coding genes and the two nonprotein-coding genes (18S, 28S). Under the Bayesian Information Criterion (BIC), the 'greedy' algorithm, and 'models = all,' PartitionFinder identified 21 partitions

**Table 2.** The 21 partitions and models identified by PartitionFinder

 and used in the maximum likelihood and Bayesian analyses of the

 concatenated, unmodified 8987-bp dataset.

Partition	Blocks	Model		
p1	Abd-A pos1, Ubx pos1	SYM+I+G		
p2	Abd-A pos2, Ubx pos2	TVM+I+G		
p3	Abd-A pos3	TIM+I+G		
p4	EF1aF2 pos3, Top1 pos3	TrNef+I+G		
p5	EF1aF2 pos1	GTR+I+G		
p6	ArgK pos2, EF1aF2 pos2	TIMef+I+G		
p7	LW Rh pos3, Ubx pos3	TrNef+I+G		
p8	LW Rh pos1	TVM+I+G		
p9	LW Rh pos2	GTR+I+G		
p10	ArgK pos3	TrNef+I+G		
p11	ArgK pos1	SYM+I+G		
p12	Top1 pos1	SYM+I+G		
p13	CAD pos2, Top1 pos2	GTR+I+G		
p14	Wg pos3	GTR+I+G		
p15	Wg pos1, Wg pos2	TrNef+I+G		
p16	EF1aF1 pos2	JC		
p17	EF1aF1 pos3	TIM+G		
p18	18S, EF1aF1 pos1	TrNef+I+G		
p19	285	GTR+I+G		
p20	CAD pos3	GTR+I+G		
p21	CAD pos1	K80+I+G		

(Table 2), which were then employed in intensive Bayesian and maximum-likelihood analyses. In cases where the model specified by PartitionFinder was not implemented in MrBayes, the next-most-complex available model was employed.

The choice of partitions for separate, single-gene Bayesian analyses of each of the nuclear genes followed an iterative scheme similar to that described above for the full concatenated dataset. An initial Bayesian analysis was conducted employing partitions based on variability of codon sites. The resulting tree was submitted to PartitionFinder using 'models = mrbayes,' 'model-Selection = BIC,' and 'search = all.' If PartitionFinder identified a partitioning scheme different from the one employed in the first analysis, a second Bayesian analysis was conducted employing the PartitionFinder scheme (Table S3).

# Treatments addressing base frequency heterogeneity

For each of the three codon positions within each protein-coding gene, as well as for *18S* and *28S*, each treated as single partitions, we evaluated the homogeneity of base frequencies across taxa using PAUP\* 4.0a128 (Swofford, 2002), which indicated that nine partitions – the third positions of each protein-coding gene – contained significantly heterogeneous base frequencies (Table S4). In order to examine the effects of base frequency heterogeneity on phylogenetic results, we subjected each dataset to a number of treatments, including: (i) 'partial RY coding,' in which, for each gene, the subset of taxa (differing for each gene) with heterogeneous third positions deviating significantly from the observed averages were coded as RY and in which the remainder of third positions were coded as RY; (iii) exclusion of a minimum subset

# 4 P. S. Ward et al.

of 324 characters (not necessarily third positions) deviating significantly from observed base-frequency averages based on the results of a likelihood-based method for filtering potential nonstationary sites, to be described elsewhere (D. Swofford, personal communication); and (iv) exclusion of 843 characters (not necessarily third positions), the 10% deviating the most from observed base-frequency averages, also based on the same filtering method. All analyses were carried out in MrBayes v3.2.1 and v3.2.2 (Ronquist et al., 2012). For treatment i, 'partial RY,' decisions about whether to code a particular third-position site as ACTG or RY were made based on analyses of output from PAUP\* 4.0a128 (Swofford, 2002) (Table S4). Characters were recoded as RY in Mesquite v2.73 (Maddison & Maddison, 2010). Partitioning schemes for each of these treatments resulted from the same iterative strategy described in the Data partitions section above.

# Treatments addressing possible 'wildcard' taxa

In order to explore the reasons for poor support in one region of the tree (Crematogastrini), particularly with respect to a number of unusually long-branched taxa in that region, we conducted analyses in which subsets of 11 taxa suspected of behaving as 'wildcards' were excluded (Nixon & Wheeler, 1992; Kearney, 2002). Unlike the most common type of wildcard taxa, however, none of the taxa in our analyses contained missing data. For this purpose we created and analysed two datasets consisting of: (i) 248 taxa, excluding *Acanthomyrmex ferox, Mayriella ebbei* and *Xenomyrmex floridanus*; and (ii) 243 taxa, excluding *Cardiocondyla mauritanica, Cardiocondyla* MY01, *Cardiocondyla thoracica, Liomyrmex gestroi, Melissotarsus insularis, Metapone madagascarica, Metapone* PG01 and *Ocymyrmex* cf. *fortior.* 

## Single-gene analyses

In order to assess the possibility of conflicting gene trees and to compare gene-specific support for clades, we conducted iterative analyses of each of the 11 genes as described above, using partitions and models identified by PartitionFinder v1.0.1 (Lanfear *et al.*, 2012), summarized in Table S3. All single-gene analyses were conducted under Bayesian criteria as described below and consisted of 10 million generations with a burn-in of 1 million generations.

## **Constraint analyses**

One surprising result of several prior studies (Brady *et al.*, 2006; Moreau *et al.*, 2006; Rabeling *et al.*, 2008), that the species *Tatuidris tatusia* is a poneroid and as such only very distantly related to the Myrmicinae, has failed to significantly influence the posterior probabilities of some myrmecologists (e.g. Baroni Urbani & De Andrade, 2007; Keller, 2011). For this reason, we conducted a constraint analysis to explicitly quantify the difference in likelihoods between the unconstrained outcome, in which (*Tatuidris tatusia* + *Ankylomyrma coronacantha*) are poneroids, and the outcome in which they are constrained to be members of the Myrmicinae. The latter analysis was carried out in GARLI v2.0 as described below, using 100 search repetitions and a minimally defined topological constraint. We included *Ankylomyrma* in this constraint because of a novel result (see below) placing it close to *Tatuidris*.

# **Bayesian analyses**

We conducted Bayesian analyses using MrBayes v3.2.1 and 3.2.2 (Ronquist *et al.*, 2012) with nucmodel = 4by4, nruns = 2, nchains = 8, samplefreq = 1000, and either 20 million or 40 million generations and burn-ins of 2 and 4 million generations, respectively; single-gene analyses consisted of 10 million generations and burn-ins of 1 million generations. For partitioned analyses all parameters, including branch-length rate multipliers, were unlinked across partitions; the only exceptions were branch lengths and topology, which were linked. All analyses were carried out using parallel processing (one chain per CPU) on the Smithsonian NMNH LAB Topaz computing cluster (Apple computers with Intel processors). To address known problems with branch-length estimation in MrBayes (Marshall et al., 2006; Brown et al., 2010; Marshall, 2010; Ward et al., 2010), we set brlenspr = unconstrained:Exp(100). Burn-in, convergence and stationarity were assessed using Tracer v1.5 (Rambaut & Drummond, 2009), by examining PSRF values and .stat output files in MrBayes, and by using Bayes factor comparisons of harmonic-mean marginal likelihoods of pairs of runs with standard error estimated using 1000 bootstrap pseudoreplicates in Tracer 1.5 (Rambaut & Drummond, 2009), which employs the weighted likelihood bootstrap estimator of Newton & Raftery (1994) as modified by Suchard et al. (2001). For the full concatenated dataset, stationarity was regularly obtained within the first few million generations, even for the various base-frequency-heterogeneity treatments; single-gene analyses achieved stationarity within the first few hundred thousand generations. The results reported here are based on the combined post-burn-in data from both runs.

# Maximum likelihood

ML analyses were carried out in GARLI v2.0 (Zwickl, 2006) using parallel processing on the Smithsonian Hydra supercomputer (Linux-based with AMD processors). Unconstrained and constrained ML best-tree analyses consisted of 200 and 100 replicate searches, respectively, and deviated from the default settings as follows: topoweight = 0.01; brlenweight = 0.002. ML bootstrap analyses consisted of 1000 pseudoreplicates and deviated from default settings as follows: genthreshfor-topoterm = 5000; scorethreshforterm = 0.10; startoptprec = 0.5; minoptprec = 0.01; numberofprecreductions = 1; treerejection-threshold = 20.0; topoweight = 0.01; brlenweight = 0.002. In all analyses the value for modweight was calculated as  $0.0005 \times$  (#subsets + 1) (D. Zwickl, personal communication).

## Divergence dating

We inferred divergence dates with BEAST v1.7.5 (Drummond *et al.*, 2012) under a parallel configuration using BEA-GLE v1.0 on the aforementioned NMNH LAB Topaz cluster.

We employed an uncorrelated lognormal relaxed clock model (Drummond et al., 2006). Data partitioning and nucleotide substitution models were determined using PartitionFinder v1.0.1 (Lanfear et al., 2012) in the same manner as for the MrBayes analyses described above, except that only models available in BEAST were evaluated. Substitution models were unlinked and clock and tree models were linked among partitions. The tree prior was a Yule process with a ML ultrametric starting tree. We provided a priori age distributions for 27 nodes from the fossil record (20 in Myrmicinae, 7 in the outgroups), based on stem-group membership (Table 3). We conducted BEAST runs each for 100 million generations with a burn-in of 25 million generations, saving trees and other parameter values every 10000 generations. Stationarity and burn-in were determined by observing high ESS values and the consistency of likelihood values and other results among independent runs. We combined results from four independent runs, obtaining a total of 300 million post burn-in generations, and visualized the resulting topology and divergence times using FigTree v1.4.0.

# Biogeographic inference

For the purpose of inferring the distributional history of Myrmicinae we adopted a coarse classification of six classic biogeographic areas: the Neotropical, Nearctic, Palearctic, Afrotropical, Indomalayan and Australasian regions (Cox, 2001), with Wallace's line (Wallace, 1876) as the boundary between the last two. To estimate ancestral areas we used the likelihood-based program LAGRANGE v20130526 (Ree et al., 2005; Ree & Smith, 2008). This program implements a dispersal-extinction-cladogenesis (DEC) model and evaluates the likelihood of different range inheritance scenarios at the internal nodes of an ultrametric tree. The input for this analysis was (i) the post-burn-in consensus tree produced by BEAST (above), with branch lengths in units of time and outgroups removed, and (ii) a matrix of distribution ranges for all terminal taxa (Table S5). Maximum ancestral range size was set at three areas, because the overwhelming majority of contemporary species occupies only one biogeographic area, and none is found in more than three areas (Table S5). We also incorporated temporal and spatial constraints, such that dispersal was confined to adjacent areas and, in accordance with changing paleogeography (Scotese, 2010), different rates were used for the time periods 0-50 and 50-100 Ma (Table 4).

## Taxonomic changes

We propose a number of changes to the higher-level taxonomy of the Myrmicinae that are impelled by the phylogenetic findings. The ultimate goal is a phylogenetic classification in which all higher taxa of a given rank (in this case, genus or tribe) are monophyletic and hence mutually exclusive (Ward, 2011). This goal cannot yet be fully realized, but the classification proposed here goes some distance towards this ideal by substantially reducing the number of nonmonophyletic genera, and by ensuring that all tribes are monophyletic. In synonymizing or resurrecting genera we list all new or revived combinations for the affected species, and provide new names (if necessary) where secondary homonymy is created.

# **Phylogenetic results**

The broad features of phylogenetic relationships within the Myrmicinae are stable and strongly supported across multiple methods of phylogenetic inference. Alternate Bayesian analyses, including RY coding for third positions, exclusion of some base frequency heterogeneous positions, and exclusion of 'wildcard' taxa, had little or no effect on overall tree topology or on support for the major clades (Fig. 1, Figure S1; Tables 5, S6). Single-gene trees were less well resolved, especially those with relatively few phylogenetically informative sites, but they did not yield strongly supported clades that conflicted with the results from concatenated analyses (Figure S2). In the discussion below the support values that are cited for any given node are (i) the Bayesian posterior probability (PP) based on the concatenated, partitioned MrBayes analysis, and (ii) the ML bootstrap percentage (BS) based on the concatenated, partitioned GARLI analysis with 1000 bootstrap pseudoreplicates.

We find that the ectaheteromorph clade, represented in our dataset by Acanthoponera and Rhytidoponera, is the sister group of Myrmicinae, to the exclusion of the Formicinae. This relationship has weak to moderate support (PP 0.91 BS 64) and mirrors the findings of a recent five-gene study of Formicidae as a whole (Moreau & Bell, 2013). The subfamily Myrmicinae is consistently recovered as monophyletic, with one caveat: the enigmatic ant genus Ankylomyrma (Bolton, 1973), hitherto placed in its own tribe within the Myrmicinae, is not a member of this subfamily, nor even of the more inclusive formicoid clade (Ward, 2007b). Rather, Ankylomyrma is sister to the genus Tatuidris (Agroecomyrmecinae), a poneroid ant that was also previously placed erroneously in the Myrmicinae (Bolton, 2003). The Ankylomyrma/Tatuidris clade has very strong support (PP 1.00 BS 100) and the results of the constraint analysis reveal that the most likely tree in which Tatuidris and Ankylomyrma are constrained to be members of the Myrmicinae has a likelihood that is lower than that of the unconstrained topology by a difference of 358.66 natural-log likelihood units, translating to a highly significant Bayes Factor of 717.32 (Nylander et al., 2004). This is another striking case where worker ant morphology led to a mistaken inference about true affinities (Brady et al., 2006; Moreau et al., 2006; Ward, 2011; Brady et al., 2014).

With *Ankylomyrma* excluded, the myrmicines are a robust monophyletic group (PP 1.00 BS 98) consisting of six major clades that emerge with strong support across all modes of analysis (Table 5), and in a consistent relationship to one another. These six clades form a pectinate series, here discussed in sequence.

# 6 P. S. Ward et al.

Tayon (stam, aroun)	Offeet	Madian	95%	Natas
Taxon (stem-group)	Onset	Median	quartile	ivotes
Acanthognathus	15	40	73	Acanthognathus poinari in Dominican amber (Baroni Urbani & De Andrade, 1994). Upper bound is approximate estimated age of 'core Myrmicinae' (Brady <i>et al.</i> , 2006).
Aphaenogaster occidentalis + Goniomma	42	52	73	Three described <i>Aphaenogaster</i> species from Baltic amber are similar in form, size and sculpture to the extant species <i>A. subterranea</i> (Wheeler, 1915). Calibration follows Branstetter (2012).
Apterostigma	15	45	73	Two species of <i>Apterostigma</i> in Dominican amber (Schultz, 2007). Median age from Schultz & Brady (2008).
Carebara	42	52	73	<i>Carebara antiqua</i> in Baltic amber (Mayr, 1868; Wheeler, 1915). Upper bound is approximate estimated age of 'core Myrmicinae' (Brady <i>et al.</i> , 2006).
Cataulacus	30	45	73	Two species of Cataulacus described from Sicilian amber (Emery, 1891).
Cephalotes atratus	15	40	73	Twelve described species of <i>Cephalotes</i> in Dominican amber, assignable to extant species groups within the genus (De Andrade & Baroni Urbani, 1999). <i>Cephalotes atratus</i> group is sister to all other <i>Cephalotes</i> (Price <i>et al.</i> , 2014).
Crematogaster acuta	15	28	35	Crematogaster crinosa-group in Dominican amber (Blaimer, 2012b). The calibrated node represents crown Crematogaster (Orthocrema). Median age from Blaimer (2012b).
Myrmica	42	60	85	<i>Myrmica</i> species from Baltic and Saxonian ambers (Dlussky & Rasnitsyn, 2009), not definitely assignable to modern species groups, although similar to the plesiotypic <i>ritae</i> -group (Radchenko <i>et al.</i> , 2007).
Nesomyrmex (wilda + echatinodis)	15	40	73	Two described species of <i>Nesomyrmex</i> from Dominican amber, similar to <i>N. wilda</i> and <i>N. echinatinodis</i> , respectively (De Andrade <i>et al.</i> , 1999), here used conservatively to calibrate the node representing the most recent common ancestor (MRCA) of the New World and Old World species.
Octostruma	15	40	73	Undescribed Octostruma in Dominican amber (Wilson, 1988).
Pheidole	34	45	73	Pheidole from Florissant Formation (Carpenter, 1930).
Pogonomyrmex (striatin- odis + subdentatus)	34	50	73	<i>Pogonomyrmex fossilis</i> (worker) from the Florissant Formation (Carpenter, 1930) is presumably part of a Nearctic subclade of <i>Pogonomyrmex</i> , here used conservatively to calibrate the MRCA of <i>Pogonomyrmex</i> (excluding the southern Neotropical <i>P. angustus</i> ) and <i>Hylomyrma</i> .
Pristomyrmex	42	52	73	Pristomyrmex in late Eocene Danish amber (Dlussky & Radchenko, 2011).
Solenopsis (fugax + xyloni)	15	40	73	Undescribed <i>Solenopsis</i> in Dominican amber (Wilson, 1988) ascribed to ' <i>Solenopsis</i> ( <i>Diplorhoptrum</i> )' and ' <i>Solenopsis</i> ( <i>Solenopsis</i> )', i.e. thief ants and fire ants, respectively. Here employed conservatively to calibrate the node representing the MRCA of <i>Solenopsis papuana</i> and <i>S. xyloni</i> (the latter is a <i>Solenopsis</i> in the fire ant group).
Stenamma	42	52	73	<i>Stenamma berendti</i> (male) in Baltic amber, not assignable to species groups within the genus (Branstetter, 2012). Calibration follows Branstetter (2012).
Strumigenys ambatrix	15	40	73	Four described species of <i>Strumigenys</i> from Dominican amber (Baroni Urbani & De Andrade, 1994, 2007), with two of these ( <i>S. electrina</i> and <i>S. poinari</i> ) evidently nested well within the genus, related to Nearctic taxa formerly placed in <i>Pyramica</i> . These are used conservatively to calibrate the node representing crown <i>Strumigenys</i> .
Temnothorax	42	52	73	Six described species of <i>Temnothorax</i> in Baltic amber (Dlussky & Rasnitsyn, 2009).
Temnothorax poeyi	15	40	73	Temnothorax of the 'Macromischa' type from Dominican amber (De Andrade, 1992).
Tetramorium	42	52	73	Three undescribed species of <i>Tetramorium</i> in Baltic amber (Dlussky & Rasnitsyn, 2009).
Trachymyrmex	15	20	73	<i>Trachymyrmex</i> in Dominican amber (Baroni Urbani, 1980). Median age from Schultz & Brady (2008).
Outgroups				
Amblyoponinae	42	70	90	<i>Stigmatomma groehni</i> in Baltic amber (Dlussky, 2009). The divergence between two subclades of Amblyoponinae (one containing <i>Amblyopone</i> , and the other <i>Stigmatomma</i> ) is evidently quite old, based on high levels of genetic divergence.
Dolichoderomorphs	100	105	120	<i>Burmomyrma</i> , a putative aneuretine in Burmese amber (Dlussky, 1996). Aneuretinae may be paraphyletic relative to Dolichoderinae, so this fossil calibrates stem dolichoderomorphs.
Formicinae	92	95	120	Kyromyrma in New Jersey amber (Grimaldi & Agosti, 2000).
Lasius	42	60	90	Lasius in Baltic amber (Dlussky, 2011).
Myrmeciinae	45	60	90	<i>Archimyrmex</i> (Myrmeciinae) in middle Eocene deposits of the United States, Argentine and Germany (Dlussky, 2012).
Ponerinae	42	60	90	Platythyrea in Baltic amber (Wheeler, 1915).
Tatuidris	42	60	90	Agroecomyrmex duisburgi (Agroecomyrmecinae) in Baltic amber (Wheeler, 1915; Dlussky & Rasnitsyn, 2009).

**Table 4.** Adjacency matrix used in LAGRANGE analysis, for the Neotropical (T), Nearctic (N), Palearctic (P), Afrotropical (E), Indomalayan (O) and Australasian regions (A). Dispersal rates for adjacent areas are given for the time periods 0-50 Ma (above diagonal) and 50-100 Ma (below diagonal). Rates are estimated to be lower (0.5) for adjacent regions separated by large water gaps, i.e. Neotropical/Afrotropical, Neotropical/Australian and Afrotropical/Australian in the first time period, and Indomalayan/Australian in the second time period, based on broad-scale reconstructions of tectonic history over these time periods (Scotese, 2010).

	Т	Ν	Р	Е	0	А
Т	_	1.0	0.0	0.5	0.0	0.5
Ν	1.0	_	1.0	0.0	0.0	0.0
Р	0.0	1.0	_	1.0	1.0	0.0
Е	1.0	0.0	1.0	_	1.0	0.5
0	0.0	0.0	1.0	1.0	_	1.0
А	1.0	0.0	0.0	1.0	0.5	-

#### Clade 1: Myrmicini

The reciprocally monophyletic genera Manica and Myrmica together form a clade (PP 1.00 BS 100) that is sister to all other Myrmicinae (PP 0.97 BS 78), a result that is consistent with the generalized morphology of these ants (Dlussky & Radchenko, 2009). We refer to this clade as the tribe Myrmicini, restricting its membership to these two extant genera, and excluding the other five genera currently placed in the tribe. Two of these, Pogonomyrmex and Hylomyrma, form a separate clade (Clade 2), whereas the other three (Eutetramorium, Huberia and Secostruma) belong to a large clade of predominantly Old World ants (Clade 6; see below). These results, and the relationships among the four Myrmica species that we sampled, are in agreement with other recent molecular phylogenetic analyses of Myrmicini (Jansen & Savolainen, 2010; Jansen et al., 2010), but our study is the first to establish its position as sister to all other members of the subfamily.

In addition to their generalized morphology, *Myrmica* workers retain reproductive (haploid egg-laying) potential and are generalist predators and scavengers (Seifert, 1988; Elmes, 1991; Wardlaw & Elmes, 1998). Similar habits are thought to characterize the genus *Manica*, although less is known about the biology of these ants (Wheeler & Wheeler, 1970).

## Clade 2: Pogonomyrmecini

The two genera *Pogonomyrmex* and *Hylomyrma* collectively constitute a well-supported clade (PP 1.00 BS 100) that is sister to all remaining myrmicines except Myrmicini (PP 1.00 BS 98). We apply the name Pogonomyrmecini, **trib.n.** to this clade (see Taxonomy section below). *Hylomyrma* is nested within *Pogonomyrmex*, but monophyly of the latter can be restored by creation of a new genus for *Pogonomyrmex angustus* and its close relatives. These form the *Pogonomyrmex angustus* complex, a monophyletic group that is sister to all other pogonomyrmecines (C. Moreau and R.A. Johnson, personal communication).

Most *Pogonomyrmex* species are noted for their granivory and preference for xeric environments (Cole, 1968; Taber, 1998; Johnson, 2001), but these are evidently derived traits within the Pogonomyrmecini. Species in the *Pogonomyrmex angustus* complex and in the genus *Hylomyrma* are found mostly in mesic habitats and are not specialist seed-harvesters (Kempf, 1973; Brown, 2000; P.S. Ward, personal observation).

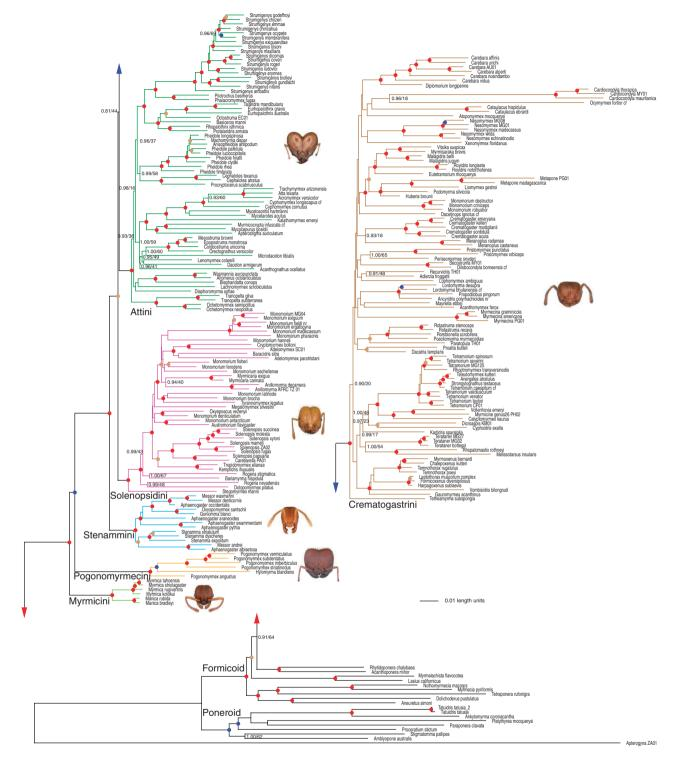
# Clade 3: Stenammini

We recover, with strong support (PP 1.00 BS 100), a cluster of taxa comprising the genera Stenamma, Messor, Aphaenogaster, Goniomma and Oxyopomyrmex. This group, representing a modified circumscription of the tribe Stenammini (Branstetter, 2012), is sister to all myrmicines except Myrmicini and Pogonomyrmecini (PP 1.00 BS 76). Within Stenammini, Messor and Aphaenogaster are demonstrably nonmonophyletic: ants in the genus Messor consist of separate Old World and New World clades (see also Brady et al., 2006), whereas those assigned to the genus Aphaenogaster represent at least four different lineages. The localized Mediterranean taxa, Goniomma and Oxyopomyrmex, are one another's closest relatives (see also Moreau et al., 2006); and the species-rich genus Stenamma is recovered as sister to a New World clade composed of the erstwhile genera Novomessor (represented here by Aphaenogaster albisetosa) and Veromessor (represented by Messor andrei). We resurrect Veromessor from synonymy (see Taxonomy, below), but reclassification of the several Aphaenogaster-like lineages awaits a more comprehensive investigation of the phylogeny of the Stenammini, currently underway (M. Branstetter, personal communication).

#### Clade 4: Solenopsidini

This clade (PP 1.00 BS 99) is an amalgam of groups to which we assign the tribal name Solenopsidini, one of two oldest available names (the other is Myrmicariini). It includes the genera Adelomyrmex, Anillomyrma, Austromorium, Baracidris, Bariamyrma, Carebarella, Cryptomyrmex, Dolopomyrmex, Megalomyrmex, Monomorium, Myrmicaria, Oxyepoecus, Rogeria, Solenopsis, Stegomyrmex, Tropidomyrmex and Tyrannomyrmex. The unsampled genus Bondroitia probably also belongs here (Bolton, 1987). The genus Stegomyrmex is sister to all other solenopsidines (PP 1.00 BS 100). According to our findings, Rogeria, Adelomyrmex, Solenopsis and Monomorium are not monophyletic. In the case of Rogeria and Adelomyrmex it appears that the Asian-Pacific species of these genera represent lineages separate from their Neotropical counterparts, but additional taxon sampling is required to confirm this. Carebarella is nested phylogenetically within Solenopsis; hence synonymization of the former under the latter (see Taxonomy, below) restores Solenopsis monophyly.

*Monomorium* presents a much more complicated situation – species assigned to this genus are scattered across the solenopsidine clade, and several are even positioned



**Fig. 1.** Maximum likelihood (ML) phylogeny of the ant subfamily Myrmicinae, including formicoid and poneroid outgroups, estimated with a partitioned ML analysis of a concatenated 11-gene dataset (-lnL = 226779.1302). Support values were generated in a separate partitioned ML bootstrap analysis with 1000 replicates, and a separate partitioned Bayesian analysis. Node support is indicated by the following colour scheme (PP, Bayesian posterior probability; BS, ML bootstrap percentage): red dots PP = 1.00, BS >90; brown dots PP = 1.00, BS = 70–90; blue dots PP = 0.95–0.99, BS  $\geq$ 70. For nodes of interest that do not fall into these three categories, we indicate actual support values as PP/BS.

Table 5. Support values under different modes of analysis, and crown age estimates from the BEAST analysis, for selected clades of Myrmicinae.

Clade <sup>a</sup>	BS	PP	PP (i)	PP (ii)	PP (iii)	PP (iv)	PP (beast)	Age (Ma)	95% HPD
Myrmicinae	98	1.00	1.00	1.00	1.00	1.00	1.00	98.6	87.9-109.6
Myrmicini	100	1.00	1.00	1.00	1.00	1.00	1.00	52.3	45.3-61.0
All myrmicines except Myrmicini	78	0.97	1.00	0.99	0.95	0.94	0.92	95.4	85.2-106.0
Pogonomyrmecini	100	1.00	1.00	1.00	1.00	1.00	1.00	54.3	43.7-66.1
Stenammini	100	1.00	1.00	1.00	1.00	1.00	1.00	52.9	48.1-58.6
Solenopsidini	99	1.00	1.00	1.00	1.00	1.00	1.00	71.1	62.4-79.7
Attini	100	1.00	1.00	1.00	1.00	1.00	1.00	67.0	59.2-75.4
Crematogastrini	98	1.00	1.00	1.00	1.00	1.00	1.00	70.8	64.1-77.9
Strumigenys + Phalacromyrmex genus-group	100	1.00	1.00	1.00	1.00	1.00	1.00	48.4	40.4-56.5
Strumigenys + Phalacro. genus-group + Basiceros genus-group	98	1.00	1.00	1.00	1.00	1.00	1.00	55.9	48.3-63.6
Daceton genus-group		0.96	1.00	1.00	0.87	-	1.00	58.9	51.3-67.0
Atta genus-group		1.00	1.00	1.00	1.00	1.00	1.00	55.6	47.9-63.5
Atta genus-group + Daceton genus-group		1.00	0.69	0.63	0.86	-	1.00	59.9	52.3-67.8
Pheidole + Cephalotes genus-group		0.99	-	-	0.96	0.99	1.00	58.0	49.8-66.4
Cardiocondyla + Ocymyrmex		0.96	0.76	0.62	0.93	-	0.74	50.7	43.3-58.0
Core formicoxenines (including Gauromyrmex)		1.00	1.00	1.00	1.00	1.00	1.00	52.7	46.7-59.3
Tetramorium s.l.		1.00	1.00	1.00	1.00	1.00	1.00	20.1	15.4 - 24.8
Eutetramorium genus-group		1.00	_	_	1.00	1.00	1.00	46.4	37.8-55.5
'Monomorium' scabriceps- and destructor-groups		1.00	1.00	1.00	1.00	1.00	1.00	16.2	9.3-23.8
Lordomyrma + Ancyridris + Propodilobus		1.00	1.00	1.00	1.00	1.00	1.00	28.9	18.9-39.8
Paratopula + Poecilomyrma + Romblonella + Rotastruma	70	1.00	1.00	1.00	1.00	1.00	1.00	50.8	39.2-62.0

<sup>a</sup>Tribal names are used in the new sense adopted in this paper. The *Phalacromyrmex, Basiceros, Daceton, Atta* and *Cephalotes* genus-groups refer to the erstwhile tribes Phalacromyrmecini, Basicerotini, Dacetini, Attini and Cephalotini, respectively.

BS = maximum likelihood bootstrap proportion from concatenated partitioned analysis of the full dataset; PP = Bayesian posterior probability from concatenated, partitioned Bayesian analysis of the full dataset; PP (i) to PP (iv) = Bayesian posterior probabilities from treatments (i) to (iv), respectively, addressing base frequency heterogeneity (see text); PP (BEAST) = Bayesian posterior probability from the BEAST analysis. PP values less than 0.50 are not recorded. Age is estimated crown-group age in millions of years; 95% HPD is 95% highest probability density.

outside it (see discussion of Clade 6 below). There are two pairs of austral clades, for example, comprising Oxyepoecus+'Monomorium' denticulatum (PP 1.00 BS 100) and Austromorium + 'Monomorium' antarcticum (PP 1.00 BS 100). In the Paleotropics 'Monomorium' brocha and 'Monomorium' latinode are sister to Tyrannomyrmex (PP 1.00 BS 94). There is, however, a core clade of Monomorium s.s., corresponding to the monomorium- and salomonis-groups of Bolton (1987), that is strongly supported as a monophyletic group (PP 1.00 BS 100). We also recover, with moderate support (PP 1.00 BS 72), a more inclusive clade that encompasses the hanneli-, hildebrandti-, monomorium- and salomonis-groups of Monomorium (Bolton, 1987; Heterick, 2006), but also includes the genera Adelomyrmex, Anillomyrma, Baracidris, Cryptomyrmex and Myrmicaria. We reinstate the genus Syllophopsis for the members of the Monomorium hildebrandti-group (see Taxonomy section below). Monophyly of the *hildebrandti*-group is only weakly supported in our analyses (PP 66, BS 43) but the group has distinctive morphological features (Heterick, 2006; B. Bolton, personal communication) that indicate monophyly.

Several genera currently placed in Solenopsidini do not belong in this clade: *Allomerus, Machomyrma* and *Tranopelta* are in Clade 5, whereas *Adlerzia, Carebara, Diplomorium* and *Mayriella* are in Clade 6 (Fig. 1). Based on the original description (Terayama, 2009) *Formosimyrma*, which we did not sequence, is probably also a member of Clade 6.

# Clade 5: Attini (new sense)

This well-supported clade (PP 1.00 BS 100) comprises a diverse selection of predominantly Neotropical taxa, for which the oldest available tribal name is Attini. This clade contains Allomerus, Anisopheidole, Blepharidatta, Cephalotes, Diaphoromyrma, Lachnomyrmex, Lenomyrmex, Machomyrma, Ochetomyrmex, Pheidole, Procryptocerus, Tranopelta and Wasmannia, as well as all the genera currently assigned to the tribes Attini (i.e. the fungus-growing ants), Basicerotini, Dacetini and Phalacromyrmecini. In the interests of establishing a stable, phylogenetic classification of the Myrmicinae, devoid of paraphyletic groups, we subsume these taxa under a single tribe, encompassing all members of Clade 5 (see Taxonomy section below). Although Attini is the oldest available name we recognize that within a large body of biological literature the noun 'Attini' and the adjective 'attine' refer exclusively to the fungus-growing ants. To avoid upsetting general usage by permanently expanding the definition of Attini, we are in the process of proposing to the International Commission on Zoological Nomenclature the substitution of the junior tribal synonym Pheidolini for Attini.

We uncover several intriguing relationships within this clade. The trap-jaw ants of the old tribe Dacetini are not monophyletic: species placed in *Strumigenys* form a separate clade that is sister to phalacromyrmecine ants, represented in our study by *Phalacromyrmex* and *Pilotrochus*. The phalacromyrmecines

and *Strumigenys* are in turn sister to basicerotine ants. This arrangement receives strong support (PP 1.00 BS 98–100) at the relevant nodes. Species of long-mandibulate *Strumigenys* with kinetic action are nested within groups of short-mandibulate species formerly assigned to the genus *Pyramica*. This justifies the synonymy of the latter under the former (Baroni Urbani & De Andrade, 2007), and supports the hypothesis (Bolton, 1999) that kinetic mandibles are a derived state in the genus.

The true dacetine ants (PP 96 BS 41) comprise all genera currently placed in this group except *Strumigenys*, but they also include the enigmatic genus *Lenomyrmex*, whose affinities were previously unclear (Fernández & Palacio, 1999). Dacetine ants are sister to the fungus-growing ants, hereafter referred to as the *Atta* genus-group (PP 1.00 BS 59 for the larger clade; PP 1.00 BS 95 for the *Atta* genus-group). Previous analyses (Schultz & Brady, 2008) also hinted at a relationship between the *Atta* genus-group and dacetine ants, but without significant support. Our results motivate a search for features in common between these two groups that might provide insight into the origins of specialized biology in both clades.

Elsewhere in the Attini (s.l.) we find that the large genus Pheidole is nonmonophyletic because two derivative genera, Machomyrma and Anisopheidole, are nested within it. Synonymy of these two under Pheidole (see Taxonomy section below) restores monophyly (PP 1.00 BS 100). The genus Chimaeridris (Wilson, 1989) is probably also nested within Pheidole, but we were unable to sequence this ant, so its status remains uncertain. The species of Pheidole that we sampled from the Old World, including Pheidole pallidula, form a clade (PP 1.00 BS 65) nested within a paraphyletic group of New World Pheidole, supporting the hypothesis of a New World origin of the genus and a single dispersal event to the Old World (cf. Moreau, 2008), although the recent report of Pheidole in Baltic amber (Dubovikoff, 2011) suggests the possibility of another earlier colonization, possibly by a stem Pheidole. The sister group of Pheidole appears to be the turtle ants, or Cephalotes genus-group (PP 0.99 BS 58 for the more inclusive clade, PP 1.00 BS 100 for the Cephalotes genus-group), a rather surprising finding in view of the morphological discrepancy between these two groups.

## Clade 6: Crematogastrini (new sense)

The sixth clade (PP 1.00 BS 98) is also a highly diverse assemblage, centred primarily in the Old World tropics. We apply one of the two oldest tribal names, Crematogastrini, to this group (the other available name is Formicoxenini). It contains all the remaining myrmicine genera, including *Cardiocondyla*, *Carebara*, *Cataulacus*, *Crematogaster*, *Leptothorax*, *Lordomyrma*, *Meranoplus*, *Myrmecina*, *Nesomyrmex*, *Podomyrma*, *Temnothorax*, *Tetramorium*, *Vollenhovia* and about 50 other genera.

Relationships are not well resolved at the base of this clade, suggesting a period of rapid diversification early in its history. An additional challenge is posed by the long-branched taxa *Ocymyrmex* and *Cardiocondyla* (Fig. 1), whose positions are unstable across different analytical treatments. In the Bayesian

analysis of the full dataset these two are sister taxa (PP 0.96 BS 18). However, in treatment (iv), the Bayesian analysis addressing base frequency heterogeneity in which the 10% of characters deviating most strongly from observed average base frequencies were removed, the two genera are well separated: *Cardiocondyla* is in a weakly supported clade (PP 0.81) containing *Tetramorium* and several other genera, whereas *Ocymyrmex* appears in a moderately well supported clade (PP 0.94) with *Meranoplus* and *Nesomyrmex*. We focus in this discussion on other subgroups within Clade 6 that we recover more consistently and with more robust support.

One of these is a clade of core formicoxenines (PP 1.00 BS 93) comprising *Gauromyrmex*, *Vombisidris*, *Harpagoxenus*, *Formicoxenus*, *Leptothorax*, *Temnothorax*, *Chalepoxenus* and *Myrmoxenus*, with the last two nested within *Temnothorax*. Based on mtDNA sequence data (Beibl *et al.*, 2005) *Protomognathus* also falls within *Temnothorax*. Most of the other genera currently placed in Formicoxenini, including *Atopomyrmex*, *Dilobocondyla*, *Ochetomyrmex*, *Nesomyrmex*, *Podomyrma* and *Terataner*, show no close relationship to this group (Fig. 1). Because we cannot reliably place *Cardiocondyla*, the question of its possible relationship to the core formicoxenines remains unresolved.

The tetramoriine ants are a very strongly supported group (PP 1.00, BS 100), comprising *Tetramorium* and derivative 'satellite genera' that are nested within it: *Rhoptromyrmex*, *Anergates*, *Teleutomyrmex* and *Strongylognathus*. These are social parasites whose divergent morphology caused them to be placed in their own genera. We identify a clade (PP 1.00 BS 100) composed of *Calyptomyrmex*, *Vollenhovia* and an undescribed genus from the Philippines, as sister to the tetramoriines, with moderate support (PP 1.00 BS 86).

Three groups of species assigned, or recently assigned, to *Monomorium* also appear in Crematogastrini. The genus *Royidris* (PP 1.00 BS 100), formerly the '*Monomorium*' shuckardi-group (Heterick, 2006), is part of a well-supported clade (PP 1.00 BS 92) of morphologically disparate genera all endemic to Madagascar, the *Eutetramorium* genus-group (Bolton & Fisher, 2014). The '*Monomorium*' scabriceps- and destructor-groups form their own clade (PP 1.00 BS 100) that is part of a larger group (PP 1.00 BS 92) comprising two other clades: *Huberia* + *Podomyrma* + *Liomyrmax* + *Metapone* (PP 1.00 BS 99) and the aforementioned *Eutetramorium* cluster. We resurrect the genus *Trichomyrmex* to contain the scabriceps- and destructor-groups (see below).

Lordomyrma + Ancyridris + Propodilobus form a very strongly supported clade (PP 1.00 BS 100), with very short branches separating these three genera. The sister group of this diverse Australasian clade (Lucky & Sarnat, 2010) is not confidently identified in our analyses, although we can reject some candidate taxa, namely *Bariamyrma, Lachnomyrmex* and *Rogeria* (cf. Taylor, 2009), because these are in distant clades. We do not find evidence of a close relationship of the *Lordomyrma* clade to the genera *Cyphoidris* or *Dacetinops* within the Crematogastrini, but attention should be focused on *Indomyrma* (Brown, 1986) and *Lasiomyrma* (Terayama & Yamane, 2000), two taxa that we were unable to sequence. The Indo-Pacific genera *Paratopula*, *Poecilomyrma*, *Romblonella* and *Rotastruma* constitute a clade (PP 1.00 BS 70) in which *Paratopula* is sister to the other three (PP 1.00 BS 99). Among other findings, we also recover the following sister-group relationships in Crematogastrini: *Melissotarsus* + *Rhopalomastix* (PP 1.00 BS 100), *Cyphoidris* + *Dicroaspis* (PP 1.00 BS 75), *Dacatria* + *Proatta* (PP 1.00 BS 75), *Dilobocondyla* + *Secostruma* (PP 1.00 BS 100) and *Diplomorium* + *Carebara* (PP 1.00 BS 99). *Carebara affinis*, a representative of the erstwhile genus *Pheidologeton*, is nested well within *Carebara* (Fig. 1), justifying synonymy of the former under the latter (Fischer *et al.*, 2014).

The affinities of the large and diverse genus *Crematogaster* are uncertain (Blaimer, 2012b). We obtain weak evidence (PP 93 BS 18) that its sister group is the Paleotropical genus *Meranoplus* and that *Recurvidris*, previously hypothesized to be the closest relative of *Crematogaster* (Bolton, 2003), is sister to *Adlerzia* (PP 91 BS 48).

There is also modest support for a Perissomyrmex + Pristomyrmex sister pair (PP 1.00 BS 65), but surprisingly we do not recover a more inclusive clade containing these two plus Myrmecina and Acanthomyrmex: the erstwhile tribe Myrmecinini (Ogata & Okido, 2007). Nevertheless, we cannot confidently reject this putative clade, because Myrmecina and Acanthomyrmex are isolated taxa of uncertain position in our tree, emerging from the bushy base of Crematogastrini. Other apparently isolated genera, not strongly associated with particular taxa, include Dacetinops, Kartidris, Lophomyrmex, Mayriella, Nesomyrmex, Tetheamyrma and Xenomyrmex. There is a weak indication that Tetheamyrma is sister to all other Crematogastrini (PP 90 BS 20), but confirmation of this and other relationships within Crematogastrini requires improved taxon sampling and, more critically, a much larger sampling of genes.

## Divergence dating and biogeographic history

The chronogram derived from a BEAST analysis (Fig. 2) recovers a crown-group age for the Myrmicinae of 98.6 Ma [95% highest posterior density (HPD) 87.9–109.6 Ma]. The major clades within the subfamily are considerably younger, with estimated crown ages of 52.3 Ma for Myrmicini, 54.3 Ma for Pogonomyrmecini, 52.9 Ma for Stenammini, 71.1 Ma for Solenopsidini, 67.0 Ma for Attini and 70.8 Ma for Crematogastrini (Table 5). It is striking that the 'basal' (i.e. earliest branching) lineages of myrmicines (Myrmicini, Pogonomyrmecini, Stenammini) have younger crown ages than the other major clades, attesting to substantial pruning of the stem lineages of these three groups.

Our inferred crown age of ~100 Ma for Myrmicinae is somewhat older than estimates from other studies, which are in the range of 75–90 Ma (Brady *et al.*, 2006; Moreau & Bell, 2013; Schmidt, 2013), although the 95% HPD values overlap with those of most estimates in Moreau & Bell (2013). The fossil record does not include any definitive Myrmicinae from the Cretaceous. *Afromyrma petrosa*, described from a Turonian mudstone imprint from Orapa, Botswana (91 Ma), was attributed to this subfamily by Dlussky *et al.* (2004), but this has been questioned by others (Wilson & Hölldobler, 2005; Archibald *et al.*, 2006) and thus *Afromyrma* was not used as an *a priori* calibration in our dating analysis. Otherwise the first myrmicine ants are not reported until early Eocene (50-55 Ma) amber deposits from China (Hong, 2002), India (Rust *et al.*, 2010) and France (Aria *et al.*, 2011). These await detailed study – or re-evaluation in the case of the Chinese amber inclusions (LaPolla *et al.*, 2013) – but they reveal considerable taxonomic diversity, consistent with our inference that the major lineages of Myrmicine had already originated by this time.

Our divergence date estimates indicate that the early and mid-Eocene (55–40 Ma) was an important period of diversification for myrmicine ants (Table 5). Among taxa with estimated crown origins at about this time are the three aforementioned tribes (Myrmicini, Pogonomyrmecini, Stenammini), and numerous other suprageneric taxa including the following (ages in Ma, with 95% HPD): *Daceton* genus-group (58.9; 51.3–67.0), *Atta* genus-group (55.6; 47.9–63.5), *Cephalotes* genus-group (43.0; 33.6–52.6), *Basiceros* genus-group (45.0; 36.8–53.4) and 'core formicoxenines', as defined above (52.7; 46.7–59.3). Our age inferences for the fungus-growing ants (*Atta* genus-group) are comparable to those of a previous Bayesian dating analysis of the group (Schultz & Brady, 2008; 52 Ma, 95% HPD 44–59).

Nevertheless we find that some of the most prominent contemporary genera in the Myrmicinae have relatively recent crown-group origins. Examples include (ages in Ma, with 95% HPD) Solenopsis (39.1; 31.4–47.1), Pheidole (35.2; 24.9–46.6), Cephalotes (25.3; 19.5–31.9), Strumigenys (33.1; 27.2–39.2), Crematogaster (34.7; 28.1–42.4) and Tetramorium (20.1; 15.4–24.8). These are highly successful, species-rich genera that appear to have undergone intense diversification since the Eocene. Our estimates of the crown ages of Pheidole and Cephalotes are considerably younger than those of other recent studies (Pheidole: 58.4–61.2 Ma, Moreau, 2008; Cephalotes: 46 Ma, 95% HPD 37–56 Ma, Price et al., 2014), suggesting a more compressed history of diversification in these groups than inferred by those investigators.

Results of the LAGRANGE analysis show that the two largest clades of Myrmicinae, the sister taxa Attini and Crematogastrini, originated and diversified largely in the Neotropics and Paleotropics, respectively (Fig. 3, Table S7). Some Crematogastrini lineages subsequently spread into the Palearctic region and Australia, and a few (such as the genera *Nesomyrmex, Temnothorax, Carebara* and *Crematogaster*) colonized the New World. Conversely, the early evolution of Attini was centred in the New World tropics, with subsequent dispersal events, in the late Eocene, to the Afrotropics (*Strumigenys*) and Australia (*Daceton* genus-group, *Eurhopalothrix*). Dispersal to the Old World by *Pheidole* is estimated to have occurred more recently, in the middle Miocene (Fig. 3).

The Solenopsidini is another clade which is inferred to have had a Neotropical origin (Table S7). In contrast to the Attini, however, there appears to have been an early colonization of the Paleotropics about 50 Ma, which led to substantial diversification there. There was also an independent dispersal of solenopsidines from the Neotropics to Australia, presumably

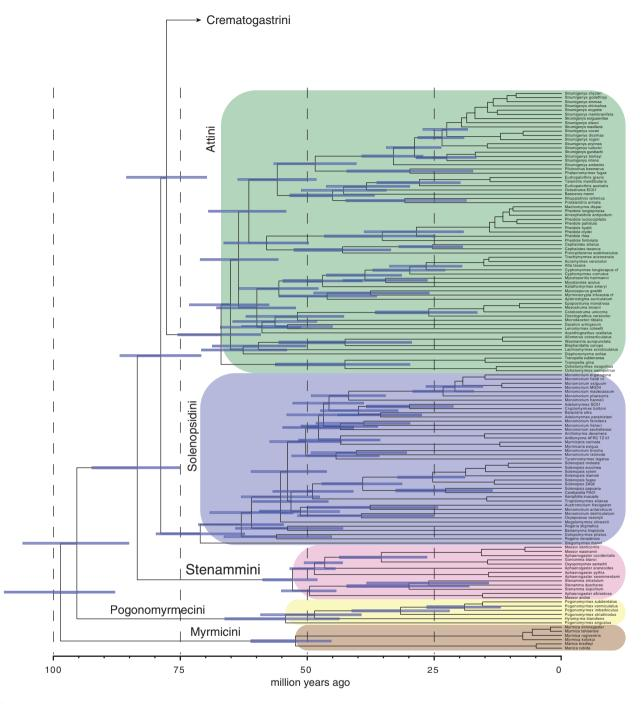


Fig. 2. (a, b) Chronogram of Myrmicinae, from a BEAST analysis, with outgroups not shown. Blue bars depict the 95% HPD (highest probability density), and are given for all nodes for which the 95% HPD function encompasses an estimate of 25 Ma or older.

via Antarctica, about 40-50 Ma (Fig. 3). The latter event was followed by a large radiation of *Monomorium*-like species in Australia (Ettershank, 1966; Heterick, 2001). The genus *Solenopsis* itself is of Neotropical origin but has come to occupy all major biogeographic regions; in this case dispersal outside the Neotropics occurred more recently, within the last 25-30 Ma (Fig. 3).

Of the three earliest diverging ('basal') lineages of Myrmicinae, the Stenammini are most abundant in the northern hemisphere and are most likely of Nearctic origin, although selected lineages have dispersed to the northern Neotropics and the Paleotropics; the Pogonomyrmecini arose in the Neotropics and subsequently colonized the Nearctic region; and the Myrmicini are reconstructed as having a Nearctic

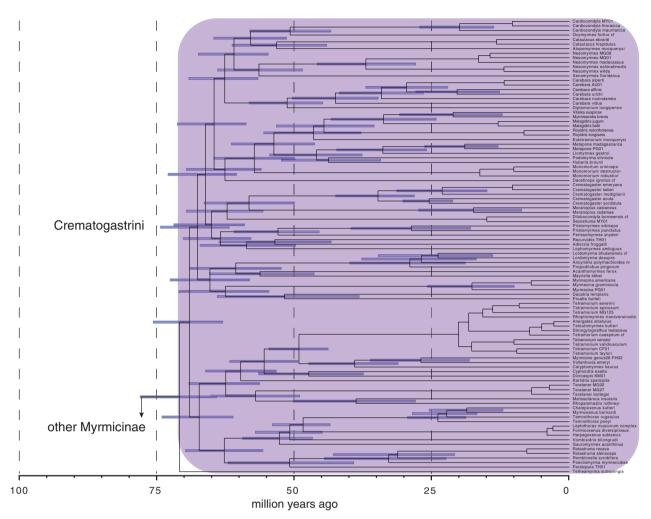


Fig. 2. Continued.

origin, with multiple dispersals to the Palearctic region (Fig. 3, Table S7).

The two descendant branches of crown Myrmicinae, leading to (i) Myrmicini and (ii) all other myrmicines, are reconstructed as most likely inheriting a Nearctic and Neotropical distribution, respectively (Table S7). The evolution of the 'all other myrmicines' clade in the Late Cretaceous and early Tertiary appears, on the one hand, to have been concentrated in the Neotropics (Fig. 3), attesting to the importance of this region for early ant evolution (Moreau & Bell, 2013). On the other hand, dispersal to other regions and diversification therein – starting as early as 70 Ma for the Crematogastrini – has also been an integral part of the myrmicine success story.

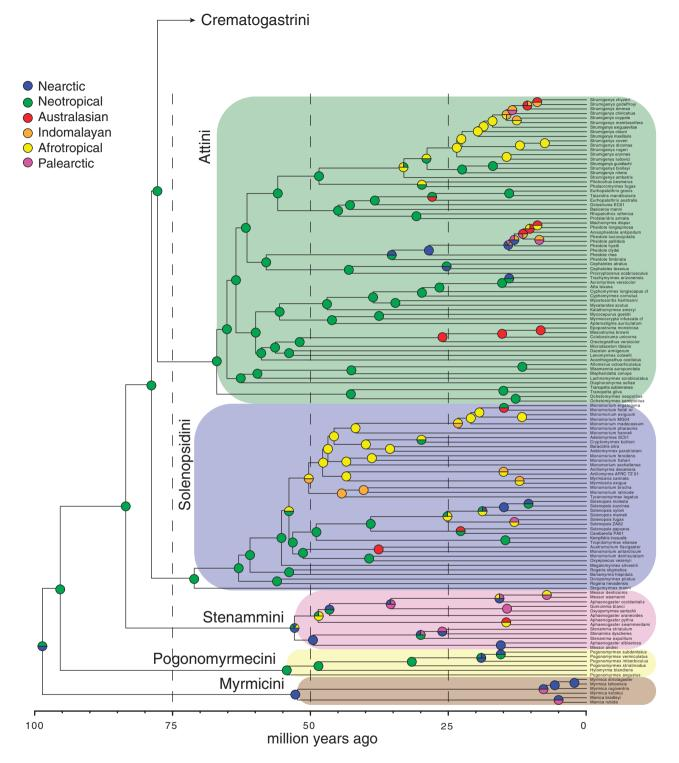
# Taxonomy

# Generic changes

The following generic changes are instituted, primarily to eliminate obvious cases of nonmonophyly. New and revived combinations implicitly include the junior synonyms of the species names listed below. Author and year of publication for all genus and species names can be found in AntCat (http://antcat.org/).

Veromessor stat.r. is resurrected from synonymy under Messor, generating the following revived combinations in Veromessor: andrei, chamberlini, chicoensis, julianus, lariversi, lobognathus, pergandei, smithi and stoddardi.

Syllophopsis stat.r. is resurrected from synonymy under Monomorium, to contain the Monomorium species in the hildebrandti-group (sensu Heterick, 2006; this includes the fossulatum-group of Bolton, 1987). Ireneidris is removed from synonymy under Monomorium, and newly synonymized (syn.n.) under Syllophopsis. This creates the following new combinations in Syllophopsis: adiastolon, aureorugosa, australica, dentata, ferodens, fisheri, gongromos, hildebrandti, infusca, kondratieffi, malamixta, sechellensis, sersalata, subcoeca, thrascolepta and vitiensis; and the following revived combinations in Syllophopsis: arnoldi (= jonesi, unnecessary replacement name), cryptobia, elgonensis and modesta.



**Fig. 3.** (a, b) Biogeographical history of Myrmicinae as inferred from an analysis with LAGRANGE, using a DEC (dispersal-extinction-cladogenesis) model. The ancestral range inheritance scenario with the highest relative probability is indicated for the two descending branches of each node. The lower half of each sphere pertains to the lower descending branch; the upper half to the upper descending branch. Most (60%) of the relative probabilities are greater than 0.70, but for some nodes the most probable scenario has weak support and there are alternative scenarios of only slightly lower relative probability. See Table S7 for a more detailed account of range inheritance scenarios for the major lineages.

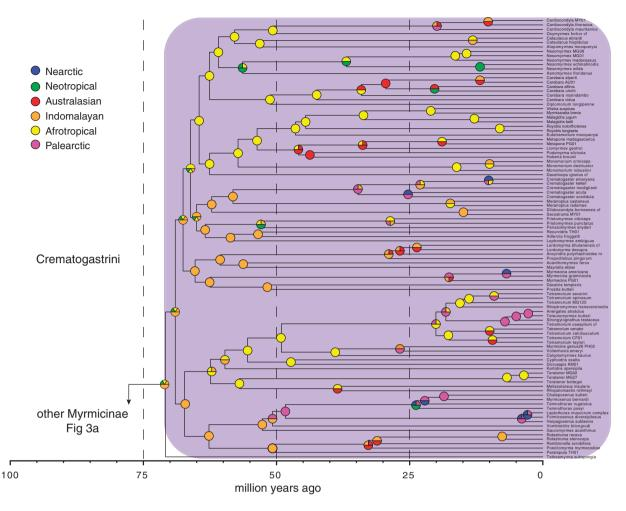


Fig. 3. Continued.

The genus *Epelysidris* **stat.r.** is resurrected from synonymy under *Monomorium* to contain the single known species *E. brocha* (**comb.r.**). Its putative sister species '*Monomorium*' *latinode* is very different morphologically and a new genus will be erected for it in a forthcoming publication (B. Bolton, personal communication).

We support the synonymy of *Carebarella* under *Solenopsis*, generating the following **new combinations** in *Solenopsis*: *alvarengai*, *condei*. The type species of *Carebarella* (*bicolor*) was already combined with *Solenopsis* by Pacheco & Mackay (2013). Although they declined to propose new generic synonymy, their new combination effectively did this, although it left the other two names orphaned.

Anisopheidole is synonymized (**syn.n**.) under *Pheidole*, generating the following **revived combination** in *Pheidole*: *antipodum*.

*Machomyrma* is synonymized (**syn.n**.) under *Pheidole*, generating the following **new combination** in *Pheidole*: *dispar*.

*Chalepoxenus* is synonymized (syn.n.) under *Temnothorax*, generating the following **new combinations** in *Temnothorax*: *brunneus*, *hyrcanus*, *kutteri*, *muellerianus*, *spinosus*, *tarbinskii*,

*tauricus, tramieri* and *zabelini*. Two of these new combinations become secondary junior homonyms, *T. spinosus* (Arnoldi) and *T. tauricus* (Radchenko), which are here replaced (**nom.n.**) with *T. sentosus* and *T. inquilinus*, respectively.

Myrmoxenus is synonymized (syn.n.) under Temnothorax, generating the following new combinations in Temnothorax: adlerzi, africana, algeriana, bernardi, birgitae, corsica, gordiagini, kraussei, ravouxi, stumperi, tamarae, and zaleskyi. Two of these new combinations, T. kraussei (Emery) and T. tamarae (Arnoldi), create secondary junior homonyms among two species already in Temnothorax, T. kraussei (Emery) and T. tamarae (Radchenko), which are here replaced (nom. n.) with T. mediterraneus and T. georgicus, respectively.

*Protomognathus* is synonymized (**syn. n.**) under *Temnothorax*, generating the following **new combination** in *Temnothorax*: *americanus*.

Rhoptromyrmex is synonymized (syn.n.) under Tetramorium, generating the following **new combinations** (unless otherwise noted) in Tetramorium: caritum, critchleyi, globulinodis, mayri, melleum (comb.r.), opacum, rawlinsoni, schmitzi, transversinodis and wroughtonii. One of these, T. mayri Forel, creates a

secondary junior homonym of a species already in *Tetramorium*, *T. mayri* (Mann), which is here replaced (**nom.n.**) with *T. solomonensis*. The new combination *T. transversinodis* (Mayr) is a secondary senior homonym of an invalid name, *T. transversinodis* (Enzmann), which therefore does not require a replacement name.

Anergates is synonymized (syn.n.) under Tetramorium, generating the following **new combination** in Tetramorium: atratulum.

*Teleutomyrmex* is synonymized (**syn.n.**) under *Tetramorium*, generating the following **new combinations** in *Tetramorium*: *kutteri, schneideri. Tetramorium schneideri* (Kutter) becomes a secondary junior homonym, here replaced with *T. inquilinum* (**nom.n.**).

Strongylognathus Mayr is also a synonym of Tetramorium Mayr, but it has priority over Tetramorium. Transfer of the hundreds of valid Tetramorium species names to Strongylognathus, with consequent changes in spelling to many of them, would create considerable confusion. In this instance a ruling by the International Commission on Zoological Nomenclature would be required to validate a reversal of precedence (ICZN Article 23.9.3). In the interim we maintain current usage and refrain from synonymizing the two genera.

Trichomyrmex stat.r. is resurrected from synonymy under Monomorium, to contain the Monomorium species in the scabriceps- and destructor-groups (sensu Bolton, 1987; see also Radchenko, 1997). Holcomyrmex and Parholcomyrmex are removed from synonymy under Monomorium, and newly synonymized (syn.n.) under Trichomyrmex. These actions generate the following new combinations in Trichomyrmex: aberrans, abyssinicus, chobauti, chobauti ajjer, criniceps, destructor, emeryi, emeryi laevior, epinotale, glaber, lameerei, mayri, muticus, oscaris, perplexus, robustior, santschii (= santschianum, unnecessary replacement name) and scabriceps; and the following revived combinations in Trichomyrmex: rogeri and wroughtoni (= wroughtonianum, unnecessary replacement name).

#### Tribal classification

We propose the recognition of six tribes within Myrmicinae. These correspond to the six major (and mutually exclusive) clades that we recover with overwhelming support in all phylogenetic analyses. This represents a considerable reduction from the 25 tribes currently recognized, but most of those tribes are nonmonophyletic or – more often – their recognition leaves behind a residue of nonmonophyletic taxa. It is this latter problem that is often overlooked. In the same way that monophyletic 'satellite genera' render the genera within which they arise paraphyletic (see above), the recognition of small well-defined monophyletic tribes, such as Adelomyrmecini, Basicerotini, Lenomyrmecini, Melissotarsini and Myrmicariini, similarly ignores the rump of nonmonophyletic tribes in which these more derived taxa evolved.

In the scheme below, genera known only from fossils are signified by a dagger (†). In many instances their placement requires further study. Sixteen extant genera that we did not sequence in this study are indicated with an asterisk (\*); they have been placed provisionally in tribes on the basis of close morphological or genetic similarity to sequenced taxa. We cite the author and year of publication of each tribe name; equivalent information for genus names is available in AntCat (http://antcat.org/).

## Tribe Myrmicini Lepeletier de Saint-Fargeau 1835

Constituent genera. Manica, Myrmica, †Plesiomyrmex and †Protomyrmica.

*Note. Eutetramorium, Huberia, Hylomyrma, Pogonomyrmex* and *Secostruma* are excluded from Myrmicini.

# Tribe Pogonomyrmecini trib.n.

http://zoobank.org/urn:lsid:zoobank.org:act:BD404053-2C51-412B-9291-4A7E9D323A95.

## Type genus. Pogonomyrmex

Worker diagnosis. Myrmicine ants of moderate to large size (head width 0.73-2.90 mm, head length 0.78-2.50 mm); mandible elongate to subtriangular, with 5-8 teeth on masticatory margin; psammophore present or absent; antenna with 12 segments, the last 4-5 segments forming a weakly expanded club; palp formula (number of maxillary palp segments, followed by number of labial palp segments) 5,4 or 4,3; mesosoma lacking distinct promesonotal suture or metanotal groove; propodeum usually with a pair of spines, but lacking in some species; propodeal lobes usually prominent, and rounded or spiniform; metasternum with a deep V-shaped or U-shaped median emargination running forward from the posterior border and terminating at or near the metasternal pit, well in front of the metacoxal cavities (Bolton, 1994); metasternal process large and comprising two prominent teeth; mesotibia and metatibia each with a single apical spur, usually finely barbulate or pectinate; petiole elongate, with prominent anterior peduncle; sting well developed and functional; integument sculpture usually conspicuous on head, mesosoma, petiole, and postpetiole, typically striate, costate, or rugulose; striae often extending onto fourth abdominal tergum (first tergum of gaster).

## Constituent genera. Hylomyrma and Pogonomyrmex.

*Note.* As currently circumscribed *Pogonomyrmex* is nonmonophyletic, but this can be rectified by assignment of a new genus name to the '*Pogonomyrmex*' angustus-complex. We refrain from this action because a detailed phylogenetic analysis of Pogonomyrmecini is currently underway (C. Moreau and R.A. Johnson, personal communication)

#### **Tribe Stenammini Ashmead 1905**

= Aphaenogastrini Enzmann 1947 syn.n.

Constituent genera. Aphaenogaster, Goniomma, Oxyopomyrmex, Messor, †Paraphaenogaster, Stenamma and Veromessor.

*Note. Veromessor* is resurrected from synonymy (above). The reclassification of '*Aphaenogaster*' awaits more detailed phylogenetic analysis of lineage diversity within Stenammini.

# **Tribe Solenopsidini Forel 1893**

- = Myrmicariini Forel 1893 syn.n.
- = Monomoriini Emery 1914
- = Megalomyrmecini Dlussky & Fedoseeva 1988
- = Stegomyrmecini Wheeler 1922 syn.n.
- = Adelomyrmecini Fernández 2004 syn.n.

Constituent genera. Adelomyrmex, Anillomyrma, Austromorium, Baracidris, Bariamyrma, \*Bondroitia, Cryptomyrmex, Dolopomyrmex, Epelysidris, Kempfidris, Megalomyrmex, Monomorium, Myrmicaria, Oxyepoecus, Rogeria, Solenopsis, Stegomyrmex, Syllophopsis, Tropidomyrmex and Tyrannomyrmex.

Note. Carebarella is considered a synonym of Solenopsis (above). Monomorium remains a heterogeneous, nonmonophyletic group. Extant genera excluded from Solenopsidini include Adlerzia, Allomerus, Carebara, Diplomorium, Mayriella and Tranopelta.

## Tribe Attini F. Smith 1858

- = Pheidolini Emery 1877 (= Anergatidini Emery 1922) syn.n.
- = Dacetini Forel 1892 (= Epopostrumina Brown 1952
- = Orectognathina Brown 1952 = Strumigenina Brown 1952) syn. n.
- = Ochetomyrmecini Emery 1914 syn.n.
- = Cephalotini M. R. Smith 1949 (= Cryptoceridae F. Smith 1853) **syn.n.**
- = Basicerotini Brown 1949 syn.n.
- = Phalacromyrmecini Dlussky & Fedoseeva 1988 syn.n.
- = Blepharidattini Wheeler & Wheeler 1991 syn.n.
- = Lenomyrmecini Bolton 2003 syn.n.

Constituent genera. Acanthognathus, Acromvrmex. Allomerus, Apterostigma, Atta, †Attaichnus, Basiceros, Blepharidatta, Cephalotes, \*Chimaeridris, Colobostruma, \*Cyatta, Cyphomyrmex, Daceton, Diaphoromyrma, Epopostruma, Eurhopalothrix, \*Ishakidris, Kalathomyrmex, Lachnomyrmex, Lenomyrmex, Mesostruma, Microdaceton, \*Mycetagroicus, Mycetarotes, \*Mycetophylax, Mycetosoritis, Mycocepurus, Myrmicocrypta, Ochetomyrmex, Octostruma, Orectognathus, \*Paramycetophylax, Phalacromyrmex, Pheidole, Pilotrochus, Procryptocerus, Protalaridris, \*Pseudoatta, Rhopalothrix, \*Sericomyrmex, Strumigenys, Talaridris, Trachymyrmex, Tranopelta and Wasmannia.

#### **Tribe Crematogastrini Forel 1893**

- = Formicoxenini Forel 1893 (= Cardiocondylini Emery 1914 = Leptothoracini Emery 1914 = Stereomyrmecini Emery 1914 = Podomyrmini Emery 1924 = Solenomyrmini Donisthorpe 1943) **syn.n.**
- = Cataulacini Emery 1895 syn.n.
- = Tetramoriini Emery 1895 (= Anergatini Emery 1914
- = Teleutomyrmecini Kutter 1950) **syn.n.**
- = Melissotarsini Emery 1901 syn.n.
- = Myrmecinini Ashmead 1905 syn.n.
- = Metaponini Forel 1911 syn.n.
- = Lophomyrmecini Emery 1914 syn.n.
- = Meranoplini Emery 1914 **syn.n.**
- = Ocymyrmecini Emery 1914 syn.n.
- = Pheidologetonini Emery 1914 syn.n.
- = Proattini Forel 1917 syn.n.
- = Hypopomyrmecina Brown 1952 syn.n.
- = Calyptomyrmecini Dlussky & Fedoseeva 1988 syn.n.
- = Liomyrmecini Bolton 2003 syn.n.
- = Paratopulini Bolton 2003 syn.n.

Constituent genera. Acanthomyrmex, Adlerzia, Ancyridris, Atopomyrmex, Calyptomyrmex, Cardiocondyla, Carebara, Cataulacus, Crematogaster, Cyphoidris, Dacatria, Dacetinops, Dicroaspis, Dilobocondyla, Diplomorium, †Enneamerus, Eutetramorium, *†Eocenomyrma*, Formicoxenus, \*Formosimyrma, Gauromyrmex, \*Goaligongidris, Harpagoxenus, Huberia, *†Hypopomyrmex*, *\*Indomyrma*, Kartidris, \*Lasiomyrma, Leptothorax, Liomyrmex, †Lonchomyrmex, Lophomyrmex, Lordomyrma, Malagidris, Mayriella, Melissotarsus, Meranoplus, Metapone, Myrmecina, Myrmisaraka, Nesomyrmex, Ocymyrmex, *†Oxyidris*, *†Parameranoplus*, Paratopula, Perissomyrmex, \*Peronomyrmex, Podomyrma, Poecilomyrma, Pristomyrmex, Proatta, Propodilobus, Recurvidris, Rhopalomastix, Romblonella, \*Rostromyrmex, Rotastruma, \*Stereomyrmex, Rovidris, Secostruma, *†Stigmomyrmex*, *†Stiphromyrmex, Strongylognathus, Temnothorax, Terataner,* Tetheamyrma, Tetramorium, Trichomyrmex, Vitsika, Vollenhovia, Vombisidris and Xenomyrmex.

#### Fossil taxa unplaced to tribe

*†*Afromyrma, *†Attopsis*, *†Bilobomyrma*, *†Boltonidris*, *†Brachytarsites*, *†Cephalomyrmex*, *†Clavipetiola*, *†Electromyrmex, †Eocenidris, †Eomyrmex, †Fallomvrma*. *†Fushunomyrmex*, *†Ilemomyrmex*, *†Miosolenopsis*, *†Myrmecites*, *†Orbigastrula*, *†Quadrulicapito*, *†Quineangulicapito*, *†Sinomyrmex*, *†Solenopsites*, *†Sphaerogasterites*, *†Wumyrmex* and *†Zhangidris*.

## Excluded from Myrmicinae

The tribe Ankylomyrmini Bolton and its sole genus, Ankylomyrma Bolton, are hereby transferred to the subfamily

Agroecomyrmecinae, in accordance with our finding that *Ankylomyrma* is sister to *Tatuidris* (Fig. 1).

## **Concluding remarks**

With respect to taxonomic diversity, geographical distribution and ecological breadth, myrmicine ants are the most successful of all ant subfamilies. Our results indicate that the diversification of crown-group Myrmicinae began about 100 Ma, and was initially concentrated in the New World tropics. Repeated dispersal to, and radiation in, other biogeographic regions was a key feature of myrmicine evolution. The subfamily now comprises more than 6000 described species - the actual number of species could well be twice this - and occupies all major terrestrial ecoregions. Analysis of our 251-taxon 11-gene dataset, in conjunction with 27 fossil calibration points, reveals the broad outlines of the evolutionary history of this group, including the existence of six large, mutually exclusive clades. Nevertheless considerable challenges remain in myrmicine systematics, including resolution of the basal polytomy in the Crematogastrini clade, reclassification of nonmonophyletic taxa such as Aphaenogaster and Monomorium, and better incorporation of fossil taxa into the phylogenetic scaffold. Much more attention also needs to be directed towards the neglected species-level taxonomy of many myrmicine genera.

# **Supporting Information**

Additional Supporting Information may be found in the online version of this article under the DOI reference: 10.1111/syen.12090

**Figure S1.** Majority-rule consensus trees from partitioned, concatenated Bayesian analyses of datasets with 'wildcard' taxon exclusions.

**Figure S2.** Majority-rule consensus trees resulting from Bayesian analyses of single-gene fragments, under the partitions and models described in Table S3(b).

**Table S1.** List of taxa sampled, voucher specimen codes, and GenBank accession numbers.

**Table S2.** The subjective partitions used in initial Bayesian analyses of the concatenated dataset.

**Table S3.** The subjective partitions used in initial, separate Bayesian analyses of each of the 11 genes (a) and the more objective partitions and models used in the final, separate Bayesian analyses of each of these genes (b).

**Table S4.** Summary of rate heterogeneity values for third-position partitions of protein-coding genes, which informed the 'partial RY coding' and 'complete RY coding' analyses. AA = Abd-A, F2 = EF1aF2, LR = LW *Rh*, AK = ArgK, TP = Top1, UB = Ubx, WG = Wg, F1 = EF1aF1, CD = CAD.

**Table S5.** Species distribution matrix, based on six biogeographic areas: Neotropical (T), Nearctic (N), Palearctic (P), Afrotropical (E), Indomalayan (O) and Australasian regions (A).

**Table S6.** Support values from various modes of analysis for selected clades of interest. These include maximum-likelihood analysis of the full dataset, Bayesian analysis of the full dataset and treatments designed to address base frequency heterogeneity.

**Table S7.** Range inheritance inferences for major clades of Myrmicinae, based on LAGRANGE analysis.

## Acknowledgements

We thank Rachelle Adams, Gary Alpert, Bob Anderson, Himender Bharti, Lech Borowiec, Marek Borowiec, Beto Brandão, Michael Branstetter, Bui Tuan Viet, Chris Burwell, Katsuyuki Eguchi, Xavier Espadaler, Rodrigo Feitosa, John Fellowes, Fernando Fernández, Juergen Gadau, David General, Nihara Gunawardene, Yoshiaki Hashimoto, Peter Hawkes, Jürgen Heinze, Milan Janda, Dan Kjar, John Lattke, Jack Longino, Andrea Lucky, Dirk Mezger, James Pitts, Shauna Price, Eli Sarnat, Steve Shattuck, Rogério Silva, Jeffrey Sosa-Calvo, Andy Suarez, Noel Tawatao, Alberto Tinaut, Darren Ward and Alex Wild for contributing specimens towards this study. Paul Armstrong, Matt Kweskin, Eugenia Okonski, Jamie Pettengill and Hong Zhao provided technical support. Barry Bolton, Brendon Boudinot, Marek Borowiec and an anonymous reviewer gave helpful comments that improved the manuscript. This study was supported by NSF grants EF-0431330, DEB-0743542, DEB-0842204, and DEB-0949689.

# References

- Archibald, S.B., Cover, S.P. & Moreau, C.S. (2006) Bulldog ants of the Eocene Okanagan Highlands and history of the subfamily (Hymenoptera: Formicidae: Myrmeciinae). *Annals of the Entomological Society of America*, **99**, 487–523.
- Aria, C., Perrichot, V. & Nel, A. (2011) Fossil Ponerinae (Hymenoptera: Formicidae) in Early Eocene amber of France. *Zootaxa*, 2870, 53–62.
- Baroni Urbani, C. (1980) First description of fossil gardening ants. (Amber Collection Stuttgart and Natural History Museum Basel; Hymenoptera: Formicidae. I: Attini). Stuttgarter Beiträge zur Naturkunde. Serie B (Geologie und Paläontologie), 54, 1–13.
- Baroni Urbani, C. & De Andrade, M.L. (1994) First description of fossil Dacetini ants with a critical analysis of the current classification of the tribe (Amber Collection Stuttgart: Hymenoptera, Formicidae. VI: Dacetini). Stuttgarter Beiträge zur Naturkunde. Serie B (Geologie und Paläontologie), **198**, 1–65.
- Baroni Urbani, C. & De Andrade, M.L. (2007) The ant tribe Dacetini: limits and constituent genera, with descriptions of new species (Hymenoptera, Formicidae). Annali del Museo Civico di Storia Naturale "Giacomo Doria", 99, 1–191.
- Beibl, J., Stuart, R.J., Heinze, J. & Foitzik, S. (2005) Six origins of slavery in formicoxenine ants. *Insectes Sociaux*, 52, 291–297.
- Blaimer, B.B. (2012a) Untangling complex morphological variation: taxonomic revision of the subgenus *Crematogaster (Oxygyne)* in

Madagascar, with insight into the evolution and biogeography of this enigmatic ant clade (Hymenoptera: Formicidae). *Systematic Entomology*, **37**, 240–260.

- Blaimer, B.B. (2012b) Acrobat ants go global origin, evolution and systematics of the genus *Crematogaster* (Hymenoptera: Formicidae). *Molecular Phylogenetics and Evolution*, **65**, 421–436.
- Bolton, B. (1973) A remarkable new arboreal ant genus (Hym. Formicidae) from West Africa. *Entomologist's Monthly Magazine*, **108**, 234–237.
- Bolton, B. (1987) A review of the Solenopsis genus-group and revision of Afrotropical Monomorium Mayr (Hymenoptera: Formicidae). Bulletin of the British Museum (Natural History). Entomology, 54, 263–452.
- Bolton, B. (1994) *Identification Guide to the Ant Genera of the World*. Harvard University Press, Cambridge, MA.
- Bolton, B. (1999) Ant genera of the tribe Dacetonini (Hymenoptera: Formicidae). *Journal of Natural History*, **33**, 1639–1689.
- Bolton, B. (2003) Synopsis and classification of Formicidae. *Memoirs* of the American Entomological Institute, **71**, 1–370.
- Bolton, B. (2014) AntCat. An Online Catalog of the Ants of the World [WWW document]. URL http://antcat.org/ [accessed on 8 May 2014].
- Bolton, B. & Fisher, B.L. (2014) The Madagascan endemic myrmicine ants related to *Eutetramorium* (Hymenoptera: Formicidae): taxonomy of the genera *Eutetramorium* Emery, *Malagidris* nom. n., *Myrmisaraka* gen. n., *Royidris* gen. n., and *Vitsika* gen. n. *Zootaxa*, **3791**, 1–99.
- Brady, S.G., Fisher, B.L., Schultz, T.R. & Ward, P.S. (2014) The rise of the army ants: diversification of the specialized predatory doryline ants. *BMC Evolutionary Biology*, 14, 93.
- Brady, S.G., Schultz, T.R., Fisher, B.L. & Ward, P.S. (2006) Evaluating alternative hypotheses for the early evolution and diversification of ants. *Proceedings of the National Academy of Sciences of the United States of America*, **103**, 18 172–18 177.
- Branstetter, M.G. (2009) The ant genus *Stenamma* Westwood (Hymenoptera: Formicidae) redefined, with a description of a new genus *Propodilobus*. *Zootaxa*, **2221**, 41–57.
- Branstetter, M.G. (2012) Origin and diversification of the cryptic ant genus *Stenamma* Westwood (Hymenoptera: Formicidae), inferred from multilocus molecular data, biogeography and natural history. *Systematic Entomology*, **37**, 478–496.
- Brian, M.V. (1983) Social Insects. Ecology and Behavioural Biology. Chapman & Hall, London.
- Brown, W.L. Jr. (1986) *Indomyrma dasypyx*, new genus and species, a myrmicine ant from peninsular India (Hymenoptera: Formicidae). *Israel Journal of Entomology*, **19**, 37–49.
- Brown, W.L. Jr. (2000) Diversity of ants. Ants. Standard Methods for Measuring and Monitoring Biodiversity (ed. by D. Agosti, J.D. Majer, L.E. Alonso and T.R. Schultz), pp. 45–79. Smithsonian Institution Press, Washington, DC.
- Brown, J.M., Hedtke, S.M., Lemmon, A.R. & Lemmon, E.M. (2010) When trees grow too long: investigating the causes of highly inaccurate Bayesian branch-length estimates. *Systematic Biology*, 59, 145–161.
- Buschinger, A. (2009) Social parasitism among ants: a review (Hymenoptera: Formicidae). *Myrmecological News*, **12**, 219–235.
- Carpenter, F.M. (1930) The fossil ants of North America. Bulletin of the Museum of Comparative Zoology, 70, 1–66.
- Cole, A.C. Jr. (1968) Pogonomyrmex Harvester Ants. A Study of the Genus in North America. Knoxville, TN, University of Tennessee Press.
- Cox, C.B. (2001) The biogeographic regions reconsidered. Journal of Biogeography, 28, 511–523.
- Davidson, D.W. (1977) Foraging ecology and community organization in desert seed-eating ants. *Ecology*, 58, 725–737.

- Davidson, D.W. & McKey, D. (1993) Ant-plant symbioses: stalking the Chuyachaqui. Trends in Ecology & Evolution, 8, 326–332.
- De Andrade, M.L. (1992) First fossil "true Macromischa" in amber from the Dominican Republic (Hymenoptera, Formicidae). Mitteilungen der Schweizerischen Entomologischen Gesellschaft, 65, 341–351.
- De Andrade, M.L. & Baroni Urbani, C. (1999) Diversity and adaptation in the ant genus *Cephalotes*, past and present. *Stuttgarter Beiträge zur Naturkunde. Serie B (Geologie und Paläontologie)*, 271, 1–889.
- De Andrade, M.L., Baroni Urbani, C., Brandão, C.R.F. & Wagensberg, J. (1999) Two new species of *Leptothorax "Nesomyrmex"* fossils in Dominican amber (Hymenoptera: Formicidae). *Beiträge zur Entomologie*, **49**, 133–140.
- Dlussky, G.M. (1996) Ants (Hymenoptera: Formicidae) of Burmese amber. *Paleontologicheskii Zhurnal*, **1996**, 83–89 (in Russian).
- Dlussky, G.M. (2009) The ant subfamilies Ponerinae, Cerapachyinae, and Pseudomyrmecinae (Hymenoptera, Formicidae) in the Late Eocene Ambers of Europe. *Paleontological Journal*, **43**, 1043–1086.
- Dlussky, G.M. (2011) The ants of the genus *Lasius* Fabricius (Hymenoptera, Formicidae) from the Late Eocene European ambers. *Vestnik Zoologii*, **45**, 209–222.
- Dlussky, G.M. (2012) New fossil ants of the subfamily Myrmeciinae (Hymenoptera: Formicidae) from Germany. *Paleontological Journal*, 46, 288–292.
- Dlussky, G.M. & Radchenko, A.G. (2009) Two new primitive ant genera from the late Eocene European ambers. *Acta Palaeontologica Polonica*, 54, 435–441.
- Dlussky, G.M. & Radchenko, A.G. (2011) *Pristomyrmex rasnitsyni* sp. n., the first known fossil species of the ant genus *Pristomyrmex* Mayr (Hymenoptera: Formicidae) from the Late Eocene Danish amber. *Russian Entomological Journal*, 20, 251–254.
- Dlussky, G.M. & Rasnitsyn, A.P. (2009) Ants (Insecta: Vespida: Formicidae) in the Upper Eocene amber of central and eastern Europe. *Paleontological Journal*, 43, 1024–1042.
- Dlussky, G.M., Brothers, D.J. & Rasnitsyn, A.P. (2004) The first Late Cretaceous ants (Hymenoptera: Formicidae) from southern Africa, with comments on the origin of the Myrmicinae. *Insect Systematics* and Evolution, 35, 1–13.
- Drummond, A.J., Ho, S.Y.W., Phillips, M.J. & Rambaut, A. (2006) Relaxed phylogenetics and dating with confidence. *PLoS Biology*, 4, e88.
- Drummond, A.J., Suchard, M.A., Xie, D. & Rambaut, A. (2012) Bayesian phylogenetics with BEAUti and the BEAST 1.7. *Molecular Biology and Evolution*, **29**, 1969–1973.
- Dubovikoff, D.A. (2011) The first record of the genus *Pheidole* Westwood, 1839 (Hymenoptera, Formicidae) from the Baltic amber. *Russian Entomological Journal*, 20, 255–257.
- Elmes, G.W. (1991) The social biology of *Myrmica* ants. Actes des Colloques Insectes Sociaux, 7, 17-34.
- Emery, C. (1891) Le formiche dell'ambra Siciliana nel Museo Mineralogico dell'Università di Bologna. *Memorie della Reale Accademia delle Scienze dell'Istituto di Bologna*, 5, 141–165.
- Ettershank, G. (1966) A generic revision of the world Myrmicinae related to *Solenopsis* and *Pheidologeton* (Hymenoptera: Formicidae). *Australian Journal of Zoology*, **14**, 73–171.
- Fernández, F. & Palacio, E.E. (1999) *Lenomyrmex*, an enigmatic new ant genus from the Neotropical region (Hymenoptera: Formicidae: Myrmicinae). *Systematic Entomology*, 24, 7–16.
- Fiedler, K. (2006) Ant-associates of Palaearctic lycaenid butterfly larvae (Hymenoptera: Formicidae; Lepidoptera: Lycaenidae) – a review. *Myrmecologische Nachrichten*, 9, 77–87.
- Fischer, G., Azorsa, F. & Fisher, B.L. (2014) The ant genus Carebara Westwood (Hymenoptera: Formicidae): synonymisation of Pheidologeton Mayr under Carebara, establishment and revision of the C. polita species group. ZooKeys, in press.
- © 2014 The Royal Entomological Society, Systematic Entomology, doi: 10.1111/syen.12090

- Grimaldi, D. & Agosti, D. (2000) A formicine in New Jersey Cretaceous amber (Hymenoptera: Formicidae) and early evolution of the ants. *Proceedings of the National Academy of Sciences of the United States* of America, 97, 13 678–13 683.
- Heterick, B.E. (2001) Revision of the Australian ants of the genus Monomorium (Hymenoptera: Formicidae). Invertebrate Taxonomy, 15, 353–459.
- Heterick, B. (2006) A revision of the Malagasy ants belonging to genus Monomorium Mayr, 1855 (Hymenoptera: Formicidae). Proceedings of the California Academy of Sciences, 57, 69–202.
- Hölldobler, B. & Wilson, E.O. (1990) The Ants. Harvard University Press, Cambridge, MA.
- Hölldobler, B. & Wilson, E.O. (2011) The Leafcutter Ants. Civilization by Instinct. W. W. Norton, New York, NY.
- Hong, Y.-C. (2002) Amber Insects of China. Beijing Science and Technology Press, Beijing (in Chinese).
- Jansen, G. & Savolainen, R. (2010) Molecular phylogeny of the ant tribe Myrmicini (Hymenoptera: Formicidae). *Zoological Journal of* the Linnean Society, 160, 482–495.
- Jansen, G., Savolainen, R. & Vepsäläinen, K. (2010) Phylogeny, divergence-time estimation, biogeography and social parasite-host relationships of the Holarctic ant genus *Myrmica* (Hymenoptera: Formicidae). *Molecular Phylogenetics and Evolution*, **56**, 294–304.
- Johnson, R.A. (2001) Biogeography and community structure of North American seed-harvesting ants. *Annual Review of Entomology*, **46**, 1–29.
- Kearney, M. (2002) Fragmentary taxa, missing data, and ambiguity: mistaken assumptions and conclusions. *Systematic Biology*, **51**, 369–381.
- Keller, R.A. (2011) A phylogenetic analysis of ant morphology (Hymenoptera: Formicidae) with special reference to the poneromorph subfamilies. *Bulletin of the American Museum of Natural History*, 355, 1–90.
- Kempf, W.W. (1973) A revision of the Neotropical myrmicine ant genus *Hylomyrma* Forel (Hymenoptera: Formicidae). *Studia Entomologica*, 16, 225–260.
- Kugler, C. (1979) Evolution of the sting apparatus in the myrmicine ants. *Evolution*, **33**, 117–130.
- Lach, L., Parr, C.L. & Abbott, K. (eds) (2009) Ant Ecology. Oxford University Press, Oxford.
- Lanfear, R., Calcott, B., Ho, S.Y.W. & Guindon, S. (2012) Partition-Finder: combined selection of partitioning schemes and substitution models for phylogenetic analyses. *Molecular Biology and Evolution*, 29, 1695–1701.
- LaPolla, J.S., Dlussky, G.M. & Perrichot, V. (2013) Ants and the fossil record. Annual Review of Entomology, 58, 609–630.
- Lucky, A. & Sarnat, E.M. (2010) Biogeography and diversification of the Pacific ant genus *Lordomyrma* Emery. *Journal of Biogeography*, 37, 624–634.
- Maddison, D.R. & Maddison, W.P. (2005) MacClade 4: Analysis of Phylogeny and Character Evolution. Version 4.08 [WWW document]. URL http://macclade.org [accessed on 24 March 2014].
- Maddison, W.P. & Maddison, D.R. (2010) Mesquite: A Modular System for Evolutionary Analysis. Version 2.73. [WWW document]. URL http://mesquiteproject.org [accessed on 24 March 2014].
- Marshall, D.C. (2010) Cryptic failure of partitioned Bayesian phylogenetic analyses: lost in the land of long trees. *Systematic Biology*, 59, 108–117.
- Marshall, D.C., Simon, C. & Buckley, T.R. (2006) Accurate branch length estimation in partitioned Bayesian analyses requires accommodation of among-partition rate variation and attention to branch length priors. *Systematic Biology*, **55**, 993–1003.
- Mayr, G. (1868) Die Ameisen des baltischen Bernsteins. Beiträge zur Naturkunde Preussens, 1, 1–102.

- Moreau, C.S. (2008) Unraveling the evolutionary history of the hyperdiverse ant genus *Pheidole* (Hymenoptera: Formicidae). *Molecular Phylogenetics and Evolution*, **48**, 224–239.
- Moreau, C.S. & Bell, C.D. (2013) Testing the museum versus cradle tropical biological diversity hypothesis: phylogeny, diversification, and ancestral biogeographic range evolution of the ants. *Evolution*, 67, 2240–2257.
- Moreau, C.S., Bell, C.D., Vila, R., Archibald, S.B. & Pierce, N.E. (2006) Phylogeny of the ants: diversification in the age of angiosperms. *Science*, **312**, 101–104.
- Mueller, U.G., Schultz, T.R., Currie, C.R., Adams, R.M.M. & Malloch, D. (2001) The origin of the attine ant-fungus mutualism. *Quarterly Review of Biology*, **76**, 171–197.
- Newton, M.A. & Raftery, A.E. (1994) Approximate Bayesian inference by the weighted likelihood bootstrap. *Journal of the Royal Statistical Society, Series B*, **56**, 3–48.
- Nixon, K.C. & Wheeler, Q.D. (1992) Extinction and the origin of species. *Extinction and Phylogeny* (ed. by Q.D. Wheeler and M. Novacek), pp. 119–143. Columbia University Press, New York, NY.
- Nygaard, S., Zhang, G., Schiøtt, M. *et al.* (2012) The genome of the leaf-cutting ant *Acromyrmex echinatior* suggests key adaptations to advanced social life and fungus farming. *Genome Research*, 21, 1339–1348.
- Nylander, J.A.A., Ronquist, F., Huelsenbeck, J.P. & Nieves-Audrey, J.L. (2004) Bayesian phylogenetic analysis of combined data. *Systematic Biology*, 53, 47–67.
- Ogata, K. & Okido, H. (2007) Revision of the ant genus *Perissomyrmex* with notes on the phylogeny of the tribe Myrmecinini. *Memoirs of the American Entomological Institute*, **80**, 352–369.
- Pacheco, J.A. & Mackay, W.P. (2013) The Systematics and Biology of the New World Thief Ants of the Genus Solenopsis (Hymenoptera: Formicidae). Edwin Mellen Press, Lewiston, NY.
- Posada, D. (2008) jModelTest: phylogenetic model averaging. *Molecular Biology and Evolution*, 25, 1253–1256.
- Posada, D. & Buckley, T.R. (2004) Model selection and model averaging in phylogenetics: advantages of the AIC and Bayesian approaches over likelihood ratio tests. *Systematic Biology*, **53**, 793–808.
- Price, S.L., Powell, S., Kronauer, D.J.C., Tran, L.A.P., Pierce, N.E. & Wayne, R.K. (2014) Renewed diversification is associated with new ecological opportunity in the Neotropical turtle ants. *Journal of Evolutionary Biology*, 27, 242–258.
- Rabeling, C., Brown, J.M. & Verhaagh, M. (2008) Newly discovered sister lineage sheds light on early ant evolution. *Proceedings of the National Academy of Sciences of the United States of America*, 105, 14913–14917.
- Radchenko, A.G. (1997) Review of the ants of *scabriceps* group of the genus *Monomorium* Mayr (Hymenoptera, Formicidae). *Annales Zoologici (Warsaw)*, 46, 211–224.
- Radchenko, A.G., Dlussky, G. & Elmes, G.W. (2007) The ants of the genus *Myrmica* (Hymenoptera, Formicidae) from Baltic and Saxonian amber (Late Eocene). *Journal of Paleontology*, 81, 1494–1501.
- Rambaut, A. & Drummond A.J. (2009) Tracer v1.5 [WWW document]. URL http://beast.bio.ed.ac.uk/Tracer [accessed on 14 January 2014].
- Ree, R.H. & Smith, S.A. (2008) Maximum likelihood inference of geographic range evolution by dispersal, local extinction, and cladogenesis. *Systematic Biology*, 57, 4–14.
- Ree, R.H., Moore, B.R., Webb, C.O. & Donoghue, M.J. (2005) A likelihood framework for inferring the evolution of geographic range on phylogenetic trees. *Evolution*, **59**, 2299–2311.
- Ronquist, F., Teslenko, M., van der Mark, P. *et al.* (2012) MrBayes 3.2: efficient Bayesian phylogenetic inference and model choice across a large model space. *Systematic Biology*, **61**, 539–542.
- Russell, J.A., Moreau, C., Goldman-Huertas, B., Fujiwara, M., Lohman,D. & Pierce, N.E. (2009) Bacterial gut symbionts are tightly

linked with the evolution of herbivory in ants. *Proceedings of the National Academy of Sciences of the United States of America*, **106**, 21236–21241.

- Rust, J., Singh, H., Rana, R.S. et al. (2010) Biogeographic and evolutionary implications of a diverse paleobiota in amber from the early Eocene of India. Proceedings of the National Academy of Sciences of the United States of America, 107, 18360–18365.
- Schlick-Steiner, B.C., Steiner, F.M., Moder, K., Seifert, B., Sanetra, M., Dyreson, E., Stauffer, C. & Christian, E. (2006) A multidisciplinary approach reveals cryptic diversity in western Palearctic *Tetramorium* ants (Hymenoptera: Formicidae). *Molecular Phylogenetics and Evolution*, 40, 259–273.
- Schmidt, C. (2013) Molecular phylogenetics of ponerine ants (Hymenoptera: Formicidae: Ponerinae). *Zootaxa*, **3647**, 201–250.
- Schultz, T.R. (2007) The fungus-growing ant genus Apterostigma in Dominican amber. Memoirs of the American Entomological Institute, 80, 425–436.
- Schultz, T.R. & Brady, S.G. (2008) Major evolutionary transitions in ant agriculture. Proceedings of the National Academy of Sciences of the United States of America, 105, 5435–5440.
- Scotese, C.R. (2010) PALEOMAP Project [WWW document]. URL http://www.scotese.com/ [accessed on 24 March 2014].
- Seifert, B. (1988) A taxonomic revision of the *Myrmica* species of Europe, Asia Minor, and Caucasia (Hymenoptera, Formicidae). *Abhandlungen und Berichte des Naturkundemuseums Görlitz*, **62**, 1–75.
- Seifert, B. (2003) The ant genus Cardiocondyla (Insecta: Hymenoptera: Formicidae) – a taxonomic revision of the C. elegans, C. bulgarica, C. batesii, C. nuda, C. shuckardi, C. stambuloffii, C. wroughtonii, C. emeryi, and C. minutior species groups. Annalen des Naturhistorischen Museums in Wien. Serie B, Botanik und Zoologie, 104, 203–338.
- Smith, C.R., Smith, C.D., Robertson, H.M. et al. (2011) Draft genome of the red harvester ant Pogonomyrmex barbatus. Proceedings of the National Academy of Sciences of the United States of America, 108, 5667–5672.
- Suchard, M.A., Weiss, R.E. & Sinsheimer, J.S. (2001) Bayesian selection of continuous-time Markov chain evolutionary models. *Molecular Biology and Evolution*, 18, 1001–1013.
- Suen, G., Teiling, C., Li, L. *et al.* (2011) The genome sequence of the leaf-cutter ant *Atta cephalotes* reveals insights into its obligate symbiotic lifestyle. *PLoS Genetics*, 7, e1002007.
- Swofford, D.S. (2002) PAUP\*. Phylogenetic Analysis Using Parsimony (\*and Other Methods) v. 4.0b10. Sinauer Associates, Sunderland, MA.
- Taber, S.W. (1998) *The World of Harvester Ants*. Texas A&M University Press, College Station, TX.
- Taylor, R.W. (2009) Ants of the genus *Lordomyrma* Emery (1) Generic synonymy, composition and distribution, with notes on *Ancyridris* Wheeler and *Cyphoidris* Weber (Hymenoptera: Formicidae: Myrmicinae). *Zootaxa*, **1979**, 16–28.
- Terayama, M. (2009) A synopsis of the family Formicidae of Taiwan (Insecta: Hymenoptera). *Research Bulletin of Kanto Gakuen University. Liberal Arts*, **17**, 81–266.

- Terayama, M. & Yamane, S. (2000) *Lasiomyrma*, a new stenammine ant genus from southeast Asia (Hymenoptera: Formicidae). *Entomologi*cal Science, 3, 523–527.
- Thompson, J.D., Gibson, T.J., Plewniak, F., Jeanmougin, F. & Higgins, D.G. (1997) The ClustalX Windows interface: flexible strategies for multiple sequence alignment aided by quality analysis tools. *Nucleic Acids Research*, 24, 4876–4882.
- Tschinkel, W.R. (2006) *The Fire Ants*. Harvard University Press, Cambridge, MA.
- Ward, P.S. (2007a) The ant genus *Leptanilloides*: discovery of the male and evaluation of phylogenetic relationships based on DNA sequence data. *Memoirs of the American Entomological Institute*, 80, 637–649.
- Ward, P.S. (2007b) Phylogeny, classification, and species-level taxonomy of ants (Hymenoptera: Formicidae). Zootaxa, 1668, 549–563.
- Ward, P.S. (2011) Integrating molecular phylogenetic results into ant taxonomy (Hymenoptera: Formicidae). *Myrmecological News*, 15, 21–29.
- Ward, P.S. & Downie, D.A. (2005) The ant subfamily Pseudomyrmecinae (Hymenoptera: Formicidae): phylogeny and evolution of big-eyed arboreal ants. *Systematic Entomology*, **30**, 310–335.
- Ward, P.S. & Sumnicht, T.P. (2012) Molecular and morphological evidence for three sympatric species of *Leptanilla* (Hymenoptera: Formicidae) on the Greek island of Rhodes. *Myrmecological News*, 17, 5–11.
- Ward, P.S., Brady, S.G., Fisher, B.L. & Schultz, T.R. (2010) Phylogeny and biogeography of dolichoderine ants: effects of data partitioning and relict taxa on historical inference. *Systematic Biology*, 59, 342–362.
- Wardlaw, J.C. & Elmes, G.W. (1998) Variability in oviposition by workers of six species of *Myrmica* (Hymenoptera, Formicidae). *Insectes Sociaux*, 45, 369–384.
- Wallace, A.R. (1876) The Geographical Distribution of Animals. Macmillan, London.
- Wheeler, G.C. & Wheeler, J. (1970) The natural history of *Manica* (Hymenoptera: Formicidae). *Journal of the Kansas Entomological Society*, 43, 129–162.
- Wheeler, W.M. (1915) The ants of the Baltic Amber. Schriften der Physikalisch-Ökonomischen Gesellschaft zu Königsberg, 55, 1–142.
- Wilson, E.O. (1988) The biogeography of the West Indian ants (Hymenoptera: Formicidae) Zoogeography of Caribbean Insects (ed. by J.K. Liebherr), pp. 214-230. Cornell University Press, Ithaca, NY.
- Wilson, E.O. (1989) Chimaeridris, a new genus of hook-mandibled myrmicine ants from tropical Asia (Hymenoptera: Formicidae). Insectes Sociaux, 36, 62–69.
- Wilson, E.O. & Hölldobler, B. (2005) The rise of the ants: a phylogenetic and ecological explanation. *Proceedings of the National Academy of Sciences of the United States of America*, **102**, 7411–7414.
- Wurm, Y., Wang, J., Riba-Grognuz, O. et al. (2011) The genome of the fire ant Solenopsis invicta. Proceedings of the National Academy of Sciences of the United States of America, 108, 5679–5684.
- Zwickl, D.J. (2006) Genetic algorithm approaches for the phylogenetic analysis of large biological sequence datasets under the maximum likelihood criterion. PhD dissertation, The University of Texas at Austin, Austin, Texas.
- Accepted 9 May 2014